



The following discussion is management's assessment and analysis of the results of operations, cash flows and financial condition of HIVE Digital Technologies Ltd. ("HIVE" or the "Company") on a consolidated basis for the three months and year ended March 31, 2025, and should be read in conjunction with the accompanying audited consolidated financial statements and related notes for the year ended March 31, 2025.

These documents and additional information regarding the business of the Company are available on the System for Electronic Document Analysis and Retrieval ("SEDAR+") at www.sedarplus.ca, the Electronic Data Gathering, Analysis and Retrieval ("EDGAR") system maintained by the Securities and Exchange Commission (the "SEC") at www.sec.gov/EDGAR and the Company's website at www.hivedigitaltechnologies.com. For the year ended March 31, 2025, the Company transitioned its financial reporting framework from International Financial Reporting Standards ("IFRS") to the generally accepted accounting principles in the United States of America ("GAAP"). The transitionary date is April 1, 2023 which represents the opening balance sheet for the comparative period. The preparation of financial data is in accordance with generally accepted accounting principles in the United States of America ("GAAP") as issued by the Financial Accounting Standards Board ("FASB") and all figures are reported in thousands ("000's") of United States dollars unless otherwise indicated.

This Management's Discussion & Analysis contains information up to and including June 25, 2025.

BUSINESS OVERVIEW

HIVE Digital Technologies Ltd. is a growth-oriented company listed on the TSX Venture Exchange ("TSXV"), the NASDAQ Capital Markets Exchange ("NASDAQ") and on the Open Market of the Frankfurt Stock Exchange. Our primary business is operating data centers, the computing power of which is used for high performance computing ("HPC") and generating hashrate which is sold to mining pools and then used for the "mining of cryptocurrencies".

HIVE operates "green" energy-powered data center facilities in Canada, Sweden, and Paraguay. Our references to "green" energy are to our energy supply agreements with producers of hydroelectric power in Canada, Sweden and Paraguay, and previously, hosting agreements with suppliers in Iceland where the hosting facilities are powered by hydroelectric or geothermal power. One of our key objectives in locating our facilities where they are is to avoid using energy derived from fossil fuels. Our facilities are connected to local power grids that are controlled by local authorities. As a result, we do not control the sourcing of our power, which may include energy from any source on the grid. However, the close proximity of our facilities to hydroelectric and previously geothermal based power generating plants, makes it highly probable that most or all of the energy we use for our data centers is coming from those hydroelectric and geothermal plants. which is the basis for our saying that our operations are "green."

The following table summarizes the operational hashrate of each of the Company's major data centers together with its average operational power consumption and power capacity available to each such data center, as of May 31, 2025.

	Operational	MW	MW Capacity
Sites	Hashrate	Utilized	Available
New Brunswick, Canada owned facility**	3,149 PH/s	68.5 MW	70.0 MW
Quebec, Canada leased facility	1,417 PH/s	33.0 MW	34.5 MW
Boden, Sweden leased facility	1,491 PH/s	28.5 MW	32.0 MW
Boden 2, Sweden owned facility	339 PH/s	5.5 MW	6.0 MW
Robertsfors, Sweden leased facility	78 PH/s	3.3 MW	4.0 MW
Notviken, Sweden leased facility	44.5 PH/s	1.1 MW	1.5 MW
Yguazu, Paraguay owned facility	3,871 PH/s	73.0 MW	200.0 MW
Quebec City, Canada hosted facility *	N/A	0.7 MW	0.7 MW
Montreal, Canada hosted facility *	N/A	1.4 MW	1.5 MW
Stockholm, Sweden hosted facility *	N/A	0.8 MW	0.8 MW
Total	10,390 PH/s	215.8 MW	351.0 MW

^{*} Data center used for HPC / AI compute only.

Management's Discussion and Analysis of Financial Condition and Results of Operations For the year ended March 31, 2025

(In thousands of US Dollars, except share amounts)



Currently, the majority of our data center power is being utilized by HIVE to generate hashrate which is sold to mining pools who then utilize the hashrate for the mining of Bitcoin. The mining pools acquire the hashrate from HIVE based on an FPPS payout model. We retain our Bitcoin in segregated, secure storage wallets with Fireblocks Inc. ("Fireblocks"), a third-party provider that specializes in secure crypto storage. See "DIGITAL CURRENCY AND RISK MANAGEMENT" below. We have not pledged or staked our Bitcoin assets as collateral against debt or other obligations of any kind. Our Bitcoin is not stored on any exchange. Our Bitcoin is never "staked" for mining purposes (see definition of "Proof-of-Stake" below) or loaned to any third party.

The Company recognizes the majority of its revenue from the provision of hashrate services, where the company generates hashrate and sells said hashrate to mining pools which utilise the hashrate for their purposes while paying out HIVE based on an FPPS model for which the Company receives digital currencies and records them at their fair value on the date received. The Company's revenue is being diversified through our expansion into data center operations, which support HPC and artificial intelligence ("Al") based applications.

Change of Name and Diversification of Business

On July 12, 2023, the Company changed its name from HIVE Blockchain Technologies Ltd. to HIVE Digital Technologies Ltd. The change represents HIVE's evolving focus on revenue opportunities made possible by HIVE's large inventory of Nvidia Graphics Processing Unit ("GPU") cards in combination with emerging technologies, including AI, machine learning, advanced data analysis and HPC.

HIVE maintains a strong presence in Bitcoin mining through the generation and sale of its hashrate as a service; however, going forward, HIVE will diversify its business by utilizing its Nvidia GPU-based cards to build high-performance computing clusters with Supermicro and Dell servers, which can provide computational power on scale, particularly for AI compute applications. In addition, the Company is branching out into the rental of GPU server clusters via marketplace aggregators, direct contracts and is developing new cloud service offerings. This cloud service is designed to offer to users a selection of options to access computing resources ranging from a virtual instance of a single GPU, to a "bare-metal" server equipped with clusters of multiple GPU servers. The term, "bare metal" refers to instances where a user rents a physical machine from our facility that is not shared with any other tenants. Bare metal servers provide the high-performance capabilities of dedicated hardware combined with the flexibility and scalability of a cloud service. Pricing will be based upon the level of computing power accessed. Marketing for the cloud services is expected to be directed institutions, start-ups, small and medium-sized businesses and enterprises as an efficient and cost-effective alternative, offering potential substantial savings in comparison to other major hyperscale cloud service providers.

FINANCIAL SUMMARY

	Th	ree months	ended	d March 31,	Year ended March 31,					
		2025		2024		2025		2024		
Total revenue Net (loss) income Gross operating margin (1)	\$	31,161 (52,949) 8,778	\$	36,881 54,476 15,581	\$	115,279 (2,996) 25,148	\$	114,465 26,500 37,522		
Basic (loss) income per share	\$	(0.34)	\$	0.55	\$	(0.02)	\$	0.29		
Digital assets mined - BTC		303		658		1,414		3,123		

¹ Non-GAAP measure. A reconciliation to its nearest GAAP measures is provided under "Reconciliations of Non-GAAP Financial Performance Measures" below.

The Company is a reporting issuer in each of the Provinces and Territories of Canada and under the Securities Exchange Act of 1934 in the United States. The Company's shares are listed for trading on the TSXV, under the symbol "HIVE.V", as well as on the NASDAQ Capital Markets Exchange under "HIVE" and on the Open

^{**} Includes approximately 162 PH/s of BTC equivalent hashrate.

Management's Discussion and Analysis of Financial Condition and Results of Operations For the year ended March 31, 2025




(In thousands of US Dollars, except share amounts)

Market of the Frankfurt Stock Exchange under the symbol "YO0.F". The Company's head office is located at Suite 128, 7900 Callaghan Road, San Antonio, Texas, 78229, United States of America, and its registered office is located at Suite 2500, 700 West Georgia Street, Vancouver, BC, V7Y 1B3, Canada.

DEFINED TERMS

ANDE:	Refers to the Administración Nacional de Electricidad ("ANDE"), Paraguay's state-owned utility responsible for the generation, transmission, and distribution of electricity nationwide.
ASIC:	An ASIC (application-specific integrated circuit) is a microchip designed for a special application, such as a particular kind of transmission protocol or a hand-held computer. In the context of digital currency mining ASICs have been designed to solve specific hashing algorithms efficiently, including for Bitcoin mining.
Bitcoin or BTC:	Bitcoin refers to the native token of the Bitcoin network which utilizes the SHA-256 algorithm. Bitcoin is a peer-to-peer payment system and the digital currency of the same name which uses open source cryptography to control the creation and transfer of such digital currency.
Bitcoin Network:	The network of computers running the software protocol underlying Bitcoin and which network maintains the database of Bitcoin ownership and facilitates the transfer of Bitcoin among parties.
Blockchain:	A Blockchain is a generally immutable, decentralized public transaction ledger which records transactions, such as financial transactions in cryptocurrency, in chronological order. Bitcoin and Ethereum are the largest examples of a public blockchain.
BuzzMiner:	A Bitcoin mining system developed by HIVE, using the Intel BlockScale ASIC, manufactured by an original design manufacturer ("ODM") which HIVE engaged, using aspects of the Intel Reference Design, with various improvements and optimizations and features implemented by HIVE (and unique to HIVE's BuzzMiner) including custom application programming interface ("API") calls, a software layer, operating modes at different ASIC frequencies, allowing HIVE to mine from 110 Terahash per second ("TH/s") to 130 TH/s at different efficiencies, along with demand response functionality.
Ether or ETH or Ethereum:	Ether, ETH or Ethereum refers to the native token of the Ethereum Network which utilizes the ethash algorithm. Ethereum is a global, open-source platform for decentralized applications. Ethereum, ETH and Ether are used interchangeably to refer to the cryptocurrency.
Ethereum Classic:	Ethereum Classic refers to the native token of the Ethereum Classic Network.
Fireblocks:	Fireblocks LLC is an enterprise-grade platform delivering a secure infrastructure for moving, storing, and issuing digital assets.
FPPS:	FPPS (Full Pay-Per-Share) is a bitcoin mining reward model where miners receive a fixed payout for each share submitted, covering both block rewards and transaction fees. The mining pool assumes the risk of block variability and pays miners regardless of actual block discovery, offering predictable earnings.
GPU:	A GPU or Graphics Processing Unit is a programmable logic chip (processor) specialized for display functions. GPUs have proven to be efficient at solving digital currency hashing algorithm previously and more commonly now used to process machine learning or Al workloads
Hashrate:	Hashrate is a measure of mining power whereby the expected revenue from mining is directly proportional to a miner's hashrate normalized by the total hashrate of the network. All Company hashrate metrics that are provided within this report (e.g. EH/s) are from ASIC machines ("BTC only") unless otherwise specified.
Hashprice	Hashprice measures the daily revenue Bitcoin miners can expect to earn per unit of computational power and is typically measured in dollars per terahash per second per day (\$/TH/s/day).
HPC:	High performance computing (HPC) is a business practice that combines computing resources to solve large problems that are too difficult or time-consuming for a single computer to handle. HPC is used in many industries, including business, science, engineering, and academic
	research and more recently, has been used to support artificial intelligence (AI) applications.
Mining:	Mining refers to the provision of computing capacity (or hashing power) to secure a distributed network by creating, verifying, publishing and propagating blocks in the blockchain in exchange for rewards and fees denominated in the native token of that network (i.e. Bitcoin or Ethereum, as applicable) for each block generated.
Mining: Merge or	Mining refers to the provision of computing capacity (or hashing power) to secure a distributed network by creating, verifying, publishing and propagating blocks in the blockchain in exchange for rewards and fees denominated in the native token of that network (i.e. Bitcoin or Ethereum,
	Mining refers to the provision of computing capacity (or hashing power) to secure a distributed network by creating, verifying, publishing and propagating blocks in the blockchain in exchange for rewards and fees denominated in the native token of that network (i.e. Bitcoin or Ethereum, as applicable) for each block generated.





Proof-of-Stake:	Under proof-of-stake consensus stakers who have sufficiently large coin balances 'staked' on the network update the ledger; stakers are incentivized to protect the network and put forth valid transactions because they are heavily invested in the network's currency.
Proof-of-Work:	Under proof-of-work consensus, miners performing computational work on the network update the ledger; miners are incentivized to protect the network and put forth valid transactions because they must invest in hardware and electricity for the opportunity to mine coins on the network. The success of a miner's business relies on the value of the currency remaining above the cost to create a coin.
Revaluation of Digital Currencies:	Refers to the recognition of fair value adjustments to digital currency holdings based on available market prices at a point in time.
SHA-256:	SHA-256 is a cryptographic Hash Algorithm. A cryptographic hash is a kind of 'signature' for a text or a data file. SHA-256 generates an almost-unique 256-bit (32-byte) signature for a text. The most well-known cryptocurrencies that utilize the SHA-256 algorithm are Bitcoin and Bitcoin Cash.

OUTLOOK

Operations

The Bitcoin protocol is such that every 210,000 blocks, the mining rewards are cut in half (a "Halving"). The most recent Halving occurred on April 20, 2024, with the block rewards reduced from 6.25 BTC to 3.125 BTC. The Company will continue to make opportunistic investments to upgrade its ASICs and infrastructure, to improve its fleet efficiency and to maximise hashrate. In addition to our cryptocurrency mining operations, the Company has continued its efforts to expand its facilities to offer HPC services to companies in the gaming, artificial intelligence and graphics rendering industries.

On January 2, 2024, the Company mutually agreed to the early termination of its service agreement for its facility in Blonduos Iceland.

On November 1, 2024, the Company executed an early termination of its service agreement for its facility in Keflavik, Iceland. The service agreement was due to expire in May 2025, based on a 3-year term. Older generation ASICs were operating here and were approaching the end of their economic life cycle. Instead of upgrading to new generation ASICs, the preferred option was to conclude the service agreement. This culminates the Company's operations in Iceland, and simplifies the Company's global portfolio with operations in Canada, Sweden, and Paraguay, which provides the Company with a lower \$/KWHR operating costs compared to Iceland, and investments in new generation ASICs with lower J/TH and thus lower cost of Bitcoin production, which will allow longer economic lifecycles for the ASICs to generate profit margins from mining, in data centers on lands wholly owned by HIVE.

On November 10, 2024, the Company announced the purchase of 6,500 Canaan Avalon 1566 miners with 185 TH/s per unit and 18.5 J/TH efficiency. On November 20, 2024, the Company announced the purchase of 5,000 Canaan Avalon 1566 miners with 194 TH/s and 18.5 J/TH efficiency. All 11,500 units have been installed as of the date of this report.

On January 27, 2025, the Company announced its plans to expand its global hash rate capacity to over 25 exahashes per second ("EH/s"). This growth will be driven primarily by the expansion of operations in Paraguay, as well as ongoing upgrades to our existing data center fleet.

On March 17, 2025, the Company announced it closed the acquisition of the 200-megawatt ("MW") hydroelectric facility located in Yguazú. This facility forms the core of the first two development phases that are expected to support an additional 12.5 EH/s of operating capacity.

Phase 1 of the development, comprising approximately 6 EH/s of capacity, commenced operations in early April 2025 and was fully energized by mid-May 2025.

Management's Discussion and Analysis of Financial Condition and Results of Operations For the year ended March 31, 2025 (In thousands of US Dollars, except share amounts)



Phase 2, supporting a further 6.5 EH/s, is currently under construction and on track for completion by August 31, 2025.

A third phase is underway at the 100-megawatt site in Valenzuela, Paraguay. This site is expected to contribute the remaining capacity necessary to achieve the 25 EH/s target by calendar Q4 2025. The Company's overall fleet efficiency is expected to be reduced to 17.5 J/TH.

These developments are central to HIVE's strategic commitment to fostering scalable, energy-efficient operations in regions that offer low-cost energy advantages. Management believe these advancements will drive significant value for our investors as we continue to optimize our operations and expand our presence in the Bitcoin mining landscape.

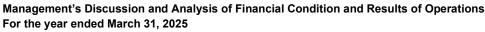
As of the date hereof, the Company has successfully commenced operations at its new Yguazú facility in Paraguay, representing a key milestone in HIVE's ongoing strategic expansion initiatives.

High Performance Computing

The Company has continued to develop and expand its HPC business, which implements the Company's fleet of GPUs in enterprise grade CPU servers, operating in Tier 3 data centers. These GPUs operate with redundancy and are utilized for rental on GPU on-demand marketplace aggregators, where end users are typically performing Large Language Model ("LLM") computations, such as modeling, inference and fine-tuning. The Company's fleet of GPUs used for this purpose include the NVIDIA A4000 with 16GB of vRAM, the NVIDIA A5000 with 24GB of vRAM, NVIDIA A40 with 48GB of vRAM, and NVIDIA H100 GPUs. Currently the Company has operations in a Tier 3 data center in Montreal, Canada and Stockholm Sweden, where approximately 4,000 GPUs are operating.

Energy Risks in Europe

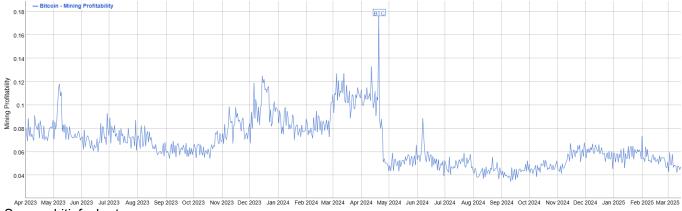
The Company has made best efforts to mitigate its exposure to high or unstable energy prices in Europe. Notwithstanding those efforts, there is no assurance that this risk can be mitigated. With respect to the Company's operations in Sweden, the increased energy prices across Europe resulting from the Russian invasion of Ukraine have been buffered partially by the Company having forward energy agreements for the purchase of electricity. These energy hedging contracts allow HIVE to purchase a fixed quantity of power measured in MW, for a fixed period of time months. As a result, if the index spot price increases, HIVE can rely on a previously agreed upon fixed energy price to continue operations. Furthermore, HIVE monitors the hashrate economics of its operations to determine our earnings from digital asset mining measured in dollars per megawatt-hour ("MWHR"). Under certain circumstances, it may be more profitable for HIVE to sell its energy rights back to the grid (since HIVE receives the proceeds of energy sold at index spot pricing, with the cost being the fixed price from the energy hedged contract). Under such circumstances, HIVE may elect to sell its energy rights instead of mining digital assets. Our owned and leased Swedish data centers utilize approximately 43.5 MW of renewable hydroelectric energy, which represents approximately 12% of our global overall capacity of hydroelectric energy.





(In thousands of US Dollars, except share amounts)

Bitcoin Mining Industry Revenues of U.S. dollars per Day for each 1 Terahash per second of computing power for the 24-month period from April 2023 to March 2025:



Source: bitinfocharts.com

The Bitcoin Halving occurred in April 2024, and the Company saw a marked decrease in hash price from the \$100-120 per PH/s per day range, to the \$40 to \$60 per PH/s per day range. During October 2024, the hashprice reached a low of \$38 per PH/s per day, and a peak of approximately \$73 per PH/s per day in early February 2025. Broadly however, hashprice has been range bound between \$40 to \$60 per PH/s per day since Jan 2025; in this time the Company has seen Bitcoin rally to an all-time high of \$111,700 and also a network Difficulty all-time high of 126T. With the advent of new generation ASICs, like the Bitmain S21+ Antminer, mining economics at the operational level allow, for example an ASIC with 16.5 J/TH efficiency to produce \$0.13/KWHR in revenue at a \$52 per PH/s per day hashprice (Bitcoin at \$105,000 and Difficulty at 126T), which are mining economics as of June 2025.

The average monthly Bitcoin market data from April 2024 to March 2025 was as follows:


	April		May	June	July		August	S	September		
Bitcoin	2024		2024	2024	2024		2024		2024		
Average price	\$ 66,247	\$	65,043	\$ 66,057	\$ 62,739	\$	60,095	\$	60,212		
Average daily difficulty (in trillions)	85.7		84.8	83.8	81.3		88.9		90.9		
	October	N	lovember	December	January	1	February		March	Α	verage
Bitcoin	2024		2024	2024	2025		2025		2025	ΥT	D F2025
Average price	\$ 65,362	\$	85,698	\$ 98,344	\$ 99,706	\$	95,925	\$	85,138	\$	75,88
Average daily difficulty (in trillions)	92.2		101.1	106.3	109.8		111.7		112.2		95.7

Sources: Coinmarketcap.com, Glassnode.com, Blockchain.com

The average monthly Bitcoin market data from April 2023 to March 2024 was as follows:

Bitcoin		April 2023		May 2023		June 2023		July 2023	-	August 2023	Se	ptember 2023		
Average price	\$	28,854	\$	27,458	\$	27,889	\$	30,028	\$	27,728	\$	26,379	•	
Average daily difficulty (in trillions)		48.0		48.9		51.7		52.6		53.4		55.6		
	October		November		December		er January		February		March		Α	verage
Bitcoin		2023		2023		2023		2024		2024		2024	ΥT	D F2024
Average price	\$	29,507	\$	36,496	\$	42,355	\$	42,905	\$	49,232	\$	67,381	\$	36,351
Average daily difficulty (in trillions)		59.3		64.4		68.8		72.0		78.3		81.9		61.2

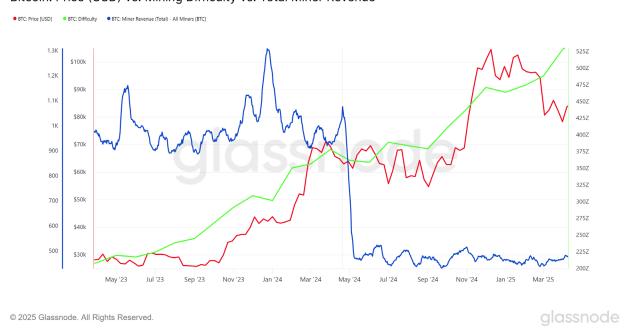
Sources: Coinmarketcap.com, Glassnode.com, Blockchain.com





For reference, the following chart shows Bitcoin price vs Bitcoin miners' revenues (in Bitcoin block rewards and transaction fees) vs block difficulty* for the 24-month period from April 2023 to March 2025:

Bitcoin: Price (USD) vs. Mining Difficulty vs. Total Miner Revenue



Source: Glassnode.com

* Block Difficulty - A relative measure of how difficult it is to find a new block. The difficulty is adjusted periodically as a function of how much hashing power has been deployed by the network of miners.

The block reward is how new Bitcoin is "minted" or brought into the economy. These rewards, which started at 50 Bitcoin at inception of the network in 2009, halve every 210,000 blocks, with the Halving that occurred on May 11, 2020 (the "2020 Halving"), resulting in a reward of 6.25 Bitcoin per block vs 12.5 Bitcoin per block immediately prior to the 2020 Halving. The Halving which reduced the reward to 3.125 Bitcoin per block from 6.25 Bitcoin per block occurred on April 20, 2024. The next Halving currently is projected to occur in April 2028, and will reduce the block reward at that time to 1.5625 Bitcoin per block.

As a result of the April 20, 2024 Halving event, the total number of Bitcoins available to miners per day were reduced from 900 to 450 per day.

Industry subject to evolving regulatory and tax landscape

Both the regulatory and tax landscape for digital companies is evolving. The changing regulatory landscape applies to sectors that are based on blockchain, distributed ledgers, technology and the mining, use, sale and holding of tokens, or digital currencies, and the blockchain technology networks that support them.

Operating in an emerging industry, the Company must adapt to significant changes in regulatory, tax and industry rules and guidelines and obtain regulatory and tax advice from external global experts. In addition, regulations and the rules, rates, interpretations, and practices related to taxes, including consumption taxes such as value added taxes ("VAT"), are constantly changing.

The Company's headquarters are in San Antonio, Texas, United States, and its registered office is in Vancouver, British Columbia, Canada. As such the Company is subject to the jurisdiction of the laws of the State of Texas, the Province of British Columbia and the federal laws of the United States and Canada. The Company manages its data centers and trading operations from Bermuda in order to simplify tax expectations.

Management's Discussion and Analysis of Financial Condition and Results of Operations For the year ended March 31, 2025 (In thousands of US Dollars, except share amounts)

the Company's operations or profitability. See "Energy Risks in Europe" above.



The Company also has assets in Sweden and Paraguay and is subject to changes in political conditions and regulations within these markets. Changes, if any, in policies or shifts in political attitude could adversely affect

Operations may be affected in varying degrees by government regulations and decisions with respect to, but not limited to, restrictions on price controls, currency remittance, income and consumption taxes, foreign investment, maintenance of claims, environmental legislation, land use, electricity use and safety. Additionally, cryptocurrency prices are highly volatile, can fluctuate substantially and are affected by numerous factors beyond the Company's control, including hacking, demand, inflation, expectations with respect to the rate of inflation, and global or regional political or economic events.

On-going and future regulatory or tax changes, actions or decisions may alter the nature of an investment in the Company or restrict the use of cryptocurrencies in a manner that adversely affects the Company's operations. The effect of any future regulatory change on the Company or any cryptocurrency that the Company may mine is impossible to predict, but such change could be substantial and adverse.

For example, governments may in the future curtail or outlaw the acquisition, use or redemption of cryptocurrencies. Governments may also take regulatory action that may increase the cost and/or subject cryptocurrency companies to additional regulation or prohibit or severely restrict the right to acquire, own, hold, sell, use or trade cryptocurrencies or to exchange cryptocurrencies for fiat currency. By extension, similar actions by other governments, may result in the restriction of the acquisition, ownership, holding, selling, use or trading in the Company's common shares. Such a restriction could result in the Company needing to liquidate its cryptocurrency inventory at unfavorable prices and may adversely affect the Company's shareholders.

The Company believes the present attitude towards blockchain technology, and the digital currency mining industry is increasingly unfavourable in many countries, but conditions may change. Operations may be affected in varying degrees by government regulation with respect to restrictions on production, price controls, export controls, foreign exchange controls, income and other taxes, and environmental legislation.

The Company's wholly owned subsidiaries located in Sweden (Bikupa Datacenter AB ("Bikupa") and Bikupa Datacenter 2 AB ("Bikupa 2")) received decision notice of assessments ("the decision(s)"), on December 28, 2022, December 21, 2023, December 22, 2023, May 28, 2024, October 14 & 16, 2024, March 18, 2025 for Bikupa and February 14, 2023, and December 21, 2023, June 14, 2024, September 11 & 23, 2024 and March 21, 2025 for Bikupa 2 respectively, from the Swedish Tax Authority in connection with the application of VAT and its ability to recover input VAT against certain equipment and other charges in a total amount of Swedish Krona ("SEK") 607.3 million or approximately \$60.4 million. The assessments covered the period December 2020 to July 2024 for Bikupa, and the period April 2021 to July 2024 for Bikupa 2, expressing the intent to reject the recovery of all the VAT for the periods under assessment.

The Company filed a formal appeal in connection with the December 28, 2022 Bikupa decision on February 9, 2023; however, there can be no guarantee that the Company will achieve a favourable outcome in its appeal. A formal appeal for Bikupa 2 in relation to the February 14, 2023 decision was filed on March 10, 2023 by the Company. The Company has engaged an independent legal firm and independent audit firm in Sweden that have expertise in these matters to assist in the appeal process. The Company does not believe that the decisions have merit because in our opinion and those of our independent advisors, the decisions are not compatible with the current applicable law and therefore the amount claimed to be owed by the Company is not probable. According to general principles regarding the placement of the burden of proof, it is up to the Swedish Tax Agency to provide sufficient evidence in support of its decisions. In our opinion, the Swedish Tax Agency has not substantiated their claim. We are not aware of any precedent cases, authoritative literature, or other statements that support the Swedish Tax Agency's position. The cases are currently in the County Administrative Court.

It is not yet known when these disputes will be resolved; the due process following appeals and the court ruling could extend well beyond a year. Furthermore, given that the industry is rapidly developing, there can be no guarantee that changes to the laws or policies of Sweden will not have a negative impact on the Company's tax position with respect to the eligibility of the claimed VAT.

If the Company is unsuccessful in its appeals, the full amount could be payable including other items such as penalties and interest that may continue to accrue. The Company will continue to assess these matters.

Management's Discussion and Analysis of Financial Condition and Results of Operations For the year ended March 31, 2025



(In thousands of US Dollars, except share amounts)

In the spring budget of 2023, the Swedish Parliament abolished the reduced energy tax for data centers, effective as of July 1, 2023. As a result of this decision, the Company's cost of energy at its HIVE Sweden facilities has increased by approximately 0.30 SEK per kWh. Prior to the effective date of the abolishment of the energy tax reduction, HIVE's cost of energy at the HIVE Sweden facilities was approximately 0.30 to 0.50 SEK (USD\$0.03 to USD\$0.05) per kWh. Revenues from HIVE's operations at these facilities typically ranges from 0.80 to 1.00 SEK (USD\$0.07 to USD\$0.09) per kWh. The HIVE Sweden facilities currently represents approximately 20% of the Company's global production of Bitcoin per day. Even with this change, we feel that the HIVE Sweden facilities undertook positive actions to reduce the negative impact through the supplemental power pricing arrangement that was entered into in order to fix prices for electricity consumption at attractive prices. The HIVE Sweden facilities have secured between 21 MW and 46 MW at an average price of approximately 0,23 SEK (USD\$0.02) per kWh for the remainder of calendar year 2025, and 8.5 MW at an average price of 0,23 SEK (USD\$0.02) per KWh for the calendar year 2026. The Company has been exploring and will continue to explore strategies for minimizing the impact.

On February 4, 2022, the Canadian Department of Finance released for public comment a set of draft legislative proposals to implement certain tax measures. These tax measures include restricting the ability of cryptocurrency mining companies to claim back the consumption taxes they incur on purchases of goods and services made in Canada and imports into Canada. The Company expects that the restriction on the Company's ability to claim back its consumption taxes, namely the Goods and Services Tax and Harmonized Sales Tax, which apply at combined rates from 5% to 15% on the cost of goods and services, could significantly add to the Company's ongoing operating costs and the costs of its capital expenditures and imports into Canada. The measures obtained royal assent on June 22, 2023. The Company has recorded a provision during the year ended March 31, 2024 in the amount of \$4.5 million, for our ability to claim back our consumption taxes. During the year ended March 31, 2025, an additional provision was recognized of \$0.3 million and the Company recovered \$0.8 million in relation to the provision of \$4.5 million and reversed an additional \$0.5 million of the same provision as a result of further examination of the sales tax provision amounts. The Company also received an assessment of \$2.3 million for sales tax payable that is included in the provision as a result of a sales tax audit related to periods prior to the acquisition of 9376-9974 Quebec Inc. in 2021, and the recovered amount of \$0.8 million has been applied against the sales tax payable. The Company will continue to work with our consultants and the Canadian authorities in resolving the disputed amounts.

TRANSITION TO GAAP FROM IFRS

Effective for the Fiscal Year ending March 31, 2025, Hive Digital Technologies Ltd. has transitioned its financial reporting framework from International Financial Reporting Standards (IFRS) to United States Generally Accepted Accounting Principles (US GAAP).

This change aligns the Company's accounting policies with the requirements applicable to entities listed or operating primarily in the U.S. market. As a result:

- The consolidated financial statements for the fiscal year ended March 31, 2025, are presented in accordance with US GAAP.
- The comparative figures for fiscal 2024 have been restated for comparative purposes under US GAAP.
- The transition does not impact the underlying economics of the Company's operations but may affect the timing and classification of certain revenues, expenses, assets, and liabilities.

The transition enhances comparability with U.S.-listed peers, aligns with the Company's investor base, and supports future capital market initiatives. Management has implemented appropriate internal controls to ensure accurate and consistent application of the new accounting framework.

HIVE PARAGUAY FACILITIES

The Company announced on July 22, 2024 that it planned to develop a 100 MW hydroelectric data center near Valenzuela, Paraguay (the "HIVE Valenzuela Facility"). The Company has since entered into: (i) an engineering and construction agreement executed on September 26, 2024 between W3X S.A., being a wholly-

Management's Discussion and Analysis of Financial Condition and Results of Operations For the year ended March 31, 2025



(In thousands of US Dollars, except share amounts)

owned subsidiary of the Company, and Rieder & CIA S.A.C.I., a company organized pursuant to the laws of Paraguay relating to high voltage infrastructure within the local utility's substation, bringing down the power to the HIVE Valenzuela Facility for which the contract value is approximately \$3.8 million; and (ii) a purchase order from a hardware supplier for a total of 160 MVA substation components including transformers, miscellaneous electronic parts and components at an aggregate cost of \$6.0 million.

On January 24, 2025 the Company entered into a binding letter of intent with Bitfarms Ltd. to acquire the Yguazú 200 MW hydro-powered Bitcoin mining facility in Paraguay which is under development (the "HIVE Yguazú Facility"). The Company's operational capacity in Paraguay will total 300 MW upon completion of this acquisition and will solidify its leadership as one of Latin America's largest Bitcoin mining operators.

The acquisition is valued at \$56 million and includes ownership of a 240 MVA substation with 200 MW of capacity as well as all associated land and facilities.

Key terms of the deal include:

- \$25 million payable at closing, which occurred on March 17, 2025.
- \$31 million payable in equal installments over six months following closing.

In addition to this, HIVE assumed \$19 million of PPA deposits to ANDE, the Paraguayan utility company, and assumed remaining construction completion costs. As of March 31, 2025, \$3.3 million had been paid. The remaining amount was paid subsequent to year end.

On March 17, 2025, the Company announced it closed the acquisition of the 200-megawatt HIVE Yguazú Facility located in Yguazú, Paraguay.

On April 6, 2025, the Company announced the energization and commencement of operations at its new HIVE Yguazú Facility. This site represents a key component of the Company's multi-phase infrastructure expansion strategy.

Mining capacity in Paraguay will come online in three distinct phases:

- Phase 1 (HIVE Yguazú Facility Air-Cooled):
 Phase 1 includes the deployment of 100 MW of air-cooled ASIC miners. Since energization, the site has been scaling according to plan, and full commissioning is anticipated by June 2025. Upon completion, Phase 1 is expected to contribute approximately 5 EH/s to the Company's total Bitcoin mining capacity. This will bring the Company's total installed capacity to 11.5 EH/s, at an average efficiency of approximately 20 Joules Per Terahash (J/TH).
- Phase 2 (HIVE Yguazú Facility Hydro-Cooled): Phase 2 will add an additional 100 MW of capacity at the HIVE Yguazú Facility. The Company will deploy Bitmain Hydro AntSpace containers equipped with Bitmain S21+ Hydro ASIC miners. Construction is currently progressing on schedule, with energization expected in June 2025 and full capacity anticipated by August 2025. Once complete, Phase 2 is projected to deliver an incremental 6.5 EH/s of hashrate. At this stage, the Company's total installed capacity is expected to reach approximately 18 EH/s, with a projected fleet efficiency of approximately 18.5 J/TH.
- Phase 3 (HIVE Valenzuela Facility Hydro-Cooled): The third and final phase involves the addition of 100 MW of hydro-cooled capacity at the Company's Valenzuela Facility, utilizing the same Bitmain Hydro AntSpace and Bitmain S21+ Hydro miner configuration as Phase 2. Energization is currently scheduled for late August 2025, with full deployment expected by the end of the fourth quarter of 2025. Upon completion, Phase 3 is expected to contribute an additional 6.5 EH/s of hashrate, bringing the Company's total installed mining capacity to approximately 24.5 EH/s. Fleet-wide energy efficiency is expected to improve further to approximately 17.5 J/TH.

See Business Objectives and Milestones section under "USE OF PROCEEDS" for further details on expected facility site costs.

Management's Discussion and Analysis of Financial Condition and Results of Operations For the year ended March 31, 2025



(In thousands of US Dollars, except share amounts)

ASSET ACQUISITION


On November 29, 2023, the Company acquired a data center in Sweden ("Boden 2"). In consideration, the Company issued 345,566 common shares of the Company to the vendor, made a cash payment totalling \$647 and \$500 in holdback common shares payable that are included in accounts payable and accrued liabilities as at March 31, 2024 and the year ended March 31, 2025. The Company also incurred \$141 in acquisition costs which were capitalized to the cost of the assets.

The \$500 in holdback common shares payable shall be paid at the later of: (i) the six month anniversary of the closing date; and (ii) the date on which any claims made by the Company within six months of the closing date relating to a breach of warranty under the property transfer agreement have been finally settled, and shall be composed of such number of Common Shares equal to \$500 less any amount payable by the Vendor to the Company in respect of such claim. As of the date of this document, the holdback common shares have not been paid out.

The Company determined that this transaction is an asset acquisition as the assets acquired did not constitute a business as defined by ASC 805. The following table summarizes the consideration transferred, the estimated fair value of the identifiable assets acquired and liabilities assumed as the date of the acquisition:

	0.17
Cash paid	\$ 647
Shares issued	1,088
Holdback payable	500
Acquisition costs	141
Total consideration	\$ 2,376
Land	\$ 86
Building	1,587
Equipment	446
VAT receivables	360
Total assets	2,479
Current liabilities	(103)
Net assets acquired	\$ 2,376

On January 28, 2025, the Company entered into a binding letter of intent with Backbone Hosting Solutions Inc. ("BHS") and Bitfarms Ltd. ("Bitfarms") to acquire Zunz S.A., which owns a bitcoin mining data center under construction in Yguazú, Paraguay designed for a total power capacity of up to 200 MW. The acquisition closed on March 17, 2025. In consideration, the Company paid \$25 million cash up front and will pay the remaining purchase price of \$31 million over six months. The consideration paid also includes transaction costs of \$692 and cash advanced by the Company after January 28, 2025.





The Company determined that this transaction is an asset acquisition as the assets acquired did not constitute a business as defined by ASC 805. The following table summarizes the consideration transferred, the estimated fair value of the identifiable assets acquired and liabilities assumed as the date of the acquisition:

Cash paid	\$ 25,000
Acquisition loan payable	31,000
Cash advances	7,260
Acquisition costs	692
Total consideration	63,952
Land	\$ 952
Equipment	44
Building and leasehold	57,070
Power purchase agreement guarantee	3,314
VAT receivables	3,126
Other	52
Total assets	\$ 64,558
Deferred tax liability	(606)
Net assets acquired	\$ 63,952

INTEL SUPPLY AGREEMENT

On March 7, 2022, the Company entered into a Supply Agreement with Intel Corporation for the purchase of its new generation of application specific integrated circuits ("ASICs") designed specifically for processing SHA-256 cryptographic hash functions and associated software, known as Intel's "Blockscale".

The Company has also entered into a manufacturing agreement with an original design manufacturer ("ODM") that has expertise in electronics manufacturing and experience manufacturing integrated systems for Intel. The ODM integrated Intel's Blockscale ASICs into an air-cooled Bitcoin mining system. The Company's engineering team drew on its expertise in hardware and software implementation and worked closely with Intel and the ODM partner on the systems integration. During the year ended March 31, 2024, the Company manufactured and received these ASIC miners and completed its Supply Agreement with Intel Corporation.

CONVERTIBLE DEBENTURE

On January 12, 2021, the Company closed its non-brokered private placement of unsecured debentures (the "Debentures"), for aggregate gross proceeds of \$15 million with U.S. Global Investors, Inc. ("U.S. Global"). The Executive Chairman of the Company is a director, officer and controlling shareholder of U.S. Global, but the transaction was exempt from the formal valuation and minority approval requirements in Multilateral Instrument 61-10 *Protection of Minority Holders in Special Transactions*, because the fair market value of the transaction did not exceed 25% of the Company's market capitalization.

The Debentures will mature on the date that is 60 months from the date of issuance, bearing interest at a rate of 8% per annum. The Debentures were issued at par, with each Debenture being redeemable by HIVE at any time, and convertible at the option of the holder into common shares (each, a "Share") in the capital of the Company at a conversion price of C\$15.00 per Share. Interest is payable monthly, and principal is payable quarterly. In addition, U.S. Global was issued 5 million common share purchase warrants (the "January 2021 Warrants"). Each five whole January 2021 Warrants entitles U.S. Global to acquire one common Share at an exercise price of C\$15.00 per Share for a period of three years from closing. On January 12, 2024, the January 2021 Warrants expired unexercised. The Company has been paying down this debt on a quarterly basis and the total outstanding amount as of the year ended March 31, 2025 is \$2.3 million.

Management's Discussion and Analysis of Financial Condition and Results of Operations For the year ended March 31, 2025 (In thousands of US Dollars, except share amounts)



AT-THE-MARKET EQUITY PROGRAM

On May 10, 2023, the Company entered into an equity distribution agreement ("May 2023 Equity Distribution Agreement") with Stifel GMP and Canaccord Genuity Corp. Under the May 2023 Equity Distribution Agreement, the Company may, from time to time, sell up to \$100 million of common shares in the capital of the Company (the "May 2023 ATM Equity Program"). The May 2023 Equity Distribution Agreement was terminated as of August 16, 2023.

For the year ended March 31, 2024, the Company issued 1,374,700 common shares (the "May 2023 ATM Shares") pursuant to the May 2023 ATM Equity Program for gross proceeds of C\$9.0 million (\$6.8 million). The May 2023 ATM Shares were sold at prevailing market prices, for an average price per May 2023 ATM Share of C\$6.55. Pursuant to the May 2023 Equity Distribution Agreement, a cash commission of \$0.2 million on the aggregate gross proceeds raised was paid to the agent in connection with its services under the May 2023 Equity Distribution Agreement. In addition, the Company incurred \$162 in fees related to its May 2023 ATM Equity Program.

On August 17, 2023, the Company entered into an equity distribution agreement ("August 2023 Equity Distribution Agreement") with Stifel GMP and Canaccord Genuity Corp. Under the August 2023 Equity Distribution Agreement, the Company may, from time to time, sell up to \$90 million of common shares in the capital of the Company (the "August 2023 ATM Equity Program").

For the year ended March 31, 2024, the Company issued 13,612,024 common shares (the "August 2023 ATM Shares") pursuant to the August 2023 ATM Equity Program for gross proceeds of C\$71 million (\$52.7 million). The August 2023 ATM Shares were sold at prevailing market prices, for an average price per August 2023 ATM Share of C\$5.22. Pursuant to the August 2023 Equity Distribution Agreement, a cash commission of \$1.6 million on the aggregate gross proceeds raised was paid to the agent in connection with its services under the August 2023 Equity Distribution Agreement. In addition, the Company incurred \$316 in fees related to its August 2023 ATM Equity Program.

For the year ended March 31, 2025, the Company issued 12,534,457 common shares (the "August 2023 ATM Shares") pursuant to the August 2023 ATM Equity Program for gross proceeds of C\$51.1 million (\$37.4 million). The August 2023 ATM shares were sold at prevailing market prices, for an average price per August 2023 ATM Share of C\$4.08. Pursuant to the August 2023 Equity Distribution Agreement, a cash commission of \$1.1 million on the aggregate gross proceeds raised was paid to the agent in connection with its services under the August 2023 Equity Distribution Agreement. In addition, the Company incurred \$2 in fees related to its August 2023 ATM Equity Program. The August 2023 Equity Distribution Agreement was terminated as of July 8, 2024.

On October 3, 2024, the Company entered into an equity distribution agreement ("October 2024 Equity Distribution Agreement"). Under the October 2024 Equity Distribution Agreement, the Company may, from time to time, sell up to \$200 million of common shares in the capital of the Company (the "October 2024 ATM Equity Program").

The Company issued 46,573,974 October 2024 ATM Shares pursuant to the October 2024 ATM Equity Program for gross proceeds of \$154.9 million. The October 2024 ATM shares were sold at prevailing market prices, for an average price per October 2024 ATM Share of C\$4.71. Pursuant to the October 2024 Equity Distribution Agreement, a cash commission of \$4 million on the aggregate gross proceeds raised was paid to the agent in connection with its services under the October 2024 Equity Distribution Agreement. In addition, the Company incurred \$0.5 million in fees related to its October 2024 ATM Equity Program.

The Company is using the net proceeds from the May 2023 Equity Distribution Agreement, the August 2023 Equity Distribution Agreement and the October 2024 Equity Distribution Agreement for the purchase of data center equipment, strategic investments including building BTC assets on our balance sheet and general working capital. HIVE ended the year ended March 31, 2025, with 2,201 BTC on its balance sheet.

Management's Discussion and Analysis of Financial Condition and Results of Operations For the year ended March 31, 2025



(In thousands of US Dollars, except share amounts)

SPECIAL WARRANT FINANCING

On December 28, 2023, the Company completed a bought-deal financing of 5,750,000 special warrants of the Company (the "2023 Special Warrants") at a price of C\$5.00 per 2023 Special Warrant for aggregate gross proceeds to the Company of C\$28.8 million (the "Offering"). Each 2023 Special Warrant entitled the holder to receive without payment of additional consideration, one unit of the Company upon exercise consisting of one common share and one-half of common share purchase warrant.

On February 2, 2024, the 2023 Special Warrants were deemed exercised into one unit of the Company comprised of one common share of the Company and one-half of one common share purchase warrant. Each whole warrant entitles the holder thereof to purchase one common share of the Company at an exercise price of C\$6.00 per whole warrant until December 28, 2026.

In consideration of services, the Underwriters received a cash commission of C\$1.7 million, and 345,000 broker warrants. Each broker warrant entitles the holder to acquire one common share of the Company at an exercise price of C\$5.00 per broker warrant until December 28, 2026. The broker warrants were valued at \$1.28 million using the Black-Scholes option pricing model with the following assumptions: a risk-free interest rate of 3.51%, an expected volatility of 100%, an expected life of 3 years, a forfeiture rate of zero; and an expected dividend of zero. The Company also incurred C\$257 in professional and other fees associated with the 2023 Special Warrant financing.

USE OF PROCEEDS

2023 Special Warrants Financing

The Company has used the net proceeds from the 2023 Special Warrants offering to support the growth of its Bitcoin mining footprint. Specifically, the Company used the net proceeds to fund the purchase of 7,000 S21 Antminer ASIC units announced on December 22, 2023 which were expected to expand the Company's Bitcoin mining capacity by 1.4 ExaHash. The Company allocated C\$19.5 million from the net proceeds to this acquisition, which includes C\$0.2 million for supplemental expenses (which includes an update or expansion of power-distribution units to support the 7,000 S21 Antminer ASICs). This resulted in an upgrade at the New Brunswick facility from the existing 38 J/TH miners to new 17 J/TH Bitmain S21 miners, which increased the Company's mining efficiency and improve the break-even cost of mining Bitcoin.

The following table sets forth the business objectives by the Company for the amount of proceeds from the Offering allocated to the objective, and an estimated completion date.

	Amount of Gross Proceeds Allocated	Estimated Completion
Business Objective	(CAD)	Date
Purchase of 7,000 S21	\$19.5 million	Completed ⁽¹⁾
Antminer ASIC units	Traile miniem	
General Working Capital &	\$7.4 million	N/A
Overhead ⁽²⁾	Ψ1.4 IIIIIIOII	14// (
TOTAL:	\$26.9 million ⁽³⁾	-

Note:

- (1) As per the Company's press release dated December 22, 2023, the units were to be delivered over the period from January 2024 to June 1, 2024. As of the date of this report, the units have been delivered.
- (2) The largest general working capital and overhead expenses for the Company are related to electricity and rent expenses at the Company's various facilities.
- (3) Represents net proceeds of C\$28.8 million less the Underwriters' Commission of C\$1.7 million and estimated total expenses of C\$0.2 million.

The total cost of the 7,000 S21 Antminer ASIC units was approximately \$24.5 million. Accordingly, in addition to the gross proceeds raised under the offering, the Company paid approximately \$10.0 million from the August 2023 ATM Equity Program towards the above-noted business objectives. As of the date of this report, the Company has fully funded the purchase of the 7,000 S21 units and all units have been delivered.

Management's Discussion and Analysis of Financial Condition and Results of Operations For the year ended March 31, 2025



(In thousands of US Dollars, except share amounts)

The remaining proceeds from the offering had been allocated for general working capital and overhead costs. As of the date of this report, all of the proceeds from the offering have been spent on the use of proceeds described above.

Prior Use of ATM Proceeds

The Company previously raised aggregate gross proceeds of \$3.9 million (C\$5.2 million) pursuant to the 2022 ATM Equity Program; \$6.8 million (C\$9.0 million) pursuant to the May 2023 ATM Equity Program; \$90.0 million (C\$122.2 million) pursuant to the August 2023 ATM Equity Program; and, as of the date hereof, has raised \$219.4 (C\$308.6 million) pursuant to the October 2024 ATM Equity Program. The following chart summarizes the proceeds raised pursuant to these offerings, and the amount spent on the Company's various facilities during the time such offerings were active:

Agreement	Proceeds (USD)	Use of Proceeds Per Facility ⁽¹⁾
2022 ATM Equity Program ⁽²⁾	\$3.9 million	Purchase of \$5.5 million in data center
		equipment for New Brunswick Facility.
		Purchase of \$0.7 million in data center
		equipment for Lachute (Québec) Facility
		Purchase of \$26.0 million in data center
		equipment for Sweden (Boden) Facility
		Purchase of \$1.0 million in data center
		equipment for Iceland Facilities.
May 2023 ATM Equity	\$6.8 million	Purchase of \$5.2 million in data center
Program (3)		equipment for Lachute (Québec) Facility
		Purchase of \$12.9 million in data center
		equipment for New Brunswick Facility
August 2023 ATM Equity	\$90 million	Purchase of \$15.1 million in data center
Program (4)		equipment for Lachute (Québec) Facility
		Purchase of \$24.2 million in data center
		equipment for Sweden (Boden & Boden 2)
		Facility
		Purchase of \$25.1 million data center
		equipment for New Brunswick Facility
		Purchase of \$5.9 million data center equipment
0.11 0001 1711 5 11	***	for Montreal Facility
October 2024 ATM Equity	\$219.4 million	Purchase of \$6.6 million in data center
Program (5)		equipment for Sweden (Boden & Boden 2)
		Facility
		Purchase of \$15.4 million data center
		equipment for New Brunswick Facility and
		Montreal Facility
		Purchase of \$165.8 million in data center
		equipment and development costs for Paraguay
		Facilities Purchase of \$18.7 million data center
		·
		equipment for Montreal (HPC) Facility
		Acquisition of Zunz SA from Bitfarms Ltd. and
		project payments of \$43.1 for Yguazu Paraguay
		Facility

Notes:

- (1) Note that the use of proceeds per facility is not in exact alignment with the proceeds under the various at-themarket offerings, as the Company funds acquisitions through a number of methods, including private placements and operating revenues.
- (2) Proceeds raised through shares distributed at-the-market qualified by a prospectus supplement dated September 2, 2022 to a short form base shelf prospectus dated January 4, 2022.
- (3) Proceeds raised through shares distributed at-the-market qualified by a prospectus supplement dated May 3, 2023 to a short form base shelf prospectus dated May 1, 2023.

Management's Discussion and Analysis of Financial Condition and Results of Operations For the year ended March 31, 2025 (In thousands of US Dollars, except share amounts)



- (4) Proceeds raised through shares distributed at-the-market qualified by an amended and restated prospectus supplement dated August 17, 2023 to a short form base shelf prospectus dated May 1, 2023.
- (5) Proceeds raised through shares distributed at-the-market qualified by a prospectus supplement dated October 3, 2024 to a short form base shelf prospectus dated September 11, 2024.

Business Objectives and Milestones

The Company's business objectives are to increase shareholder value and continue its operations as one of the globally diversified publicly traded data center companies with a focus on digital asset mining services and HPC, primarily powered by green energy. The Company's expectations are based on significant assumptions and are subject to significant risks.

The Company intends to use the available funds as set forth above based on budgets and consultations with the Board of Directors of the Company. However, there may be circumstances where, for sound business reasons, a reallocation of the net proceeds may be necessary in order for the Company to achieve its overall business objectives. Management has, and will continue to have, the discretion to modify the allocation of the Company's available funds, including the net proceeds of the offering, if necessary. Investors are cautioned that the actual amount the Company spends in connection with each of the intended uses of the proceeds may vary significantly from the amounts specified above and will depend on a number of factors, including those referred to under "RISK AND UNCERTAINTIES" below.

The following are the milestones set out by the Company as of the date hereof:

- The Company also completed an upgrade of its fleet of existing equipment by making strategic purchases to replace the least efficient ASIC miners with new generation equipment. The Company notes these ASICs have been run for their full economic lifecycle, to maximize ROI and free-cashflow from these machines. Since October 1, 2024, the Company has installed over 18,500 Canaan A1566 ASIC Miners with 185 TH/s each and 18.5 J/TH efficiency to replace existing end of life cycle ASICs.
- The Company is undertaking a 300 MW expansion of its Bitcoin mining infrastructure in 2025, across its Yguazú and Valenzuela sites. This expansion is structured in three phases: Phases 1 and 2 at the Yguazú facility, and Phase 3 at Valenzuela. As of the date of this report, Phase 1 at Yguazú is complete, with 100% of the initial 100 MW capacity being energized. Phase 2 is expected to scale throughout summer 2025, adding another 100 MW and approximately 6.5 EH/s of hashrate. Construction of Phase 3 at Valenzuela is also nearing completion, with energization and ramp-up scheduled to begin in late August and to be completed in Q42025. Phase 3 will contribute an additional 100 MW and 6.5 EH/s, bringing the Company's total installed capacity to approximately 24.5 EH/s upon full deployment. This expansion supports the Company's strategic objective to scale high-efficiency operations in cost-effective energy markets, while significantly increasing overall hashrate and operational capacity.
- The Company has made several strategic ASIC purchases to scale to 25 EH/s. Notably these purchases are summarized as follows:
 - The purchase of 13,480 Bitmain S21+ Hydro miners on December 2, 2024, with a unit efficiency of 15 J/TH and 319 TH/s per unit expected to produce 4.3 Exahash; This also includes a call option to purchase an additional 13,480 units within one year, bringing the potential total order to 26,960 units, or 8.6 EH/s.
 - The purchase of 16,560 Bitmain S21+ Antminers in April 2025, at an average hashrate of 216 TH/s, which are expected to produce 3.57 ExaHash. This also includes a call option to purchase an additional 15,000 Bitmain S21+ Hydro miners within one year which would add an increase of 4.78 ExaHash, bringing the potential total order to 8.35 EH/s.

Management's Discussion and Analysis of Financial Condition and Results of Operations For the year ended March 31, 2025 (In thousands of US Dollars, except share amounts)



• The Company previously expressed its intent to expand its HPC line of operations by a factor of 10, which meant that the approximately 450 GPUs which were operating in the Company's beta test in early calendar year 2023 would be expanded to 4,800 GPUs operating in the HPC business unit. The Company notes that it had successfully installed 4,800 Nvidia A-series GPUs in Tier 3 data centers (comprised of A40, A6000, A5000 and A4000 cards) operating in SuperMicro servers, additionally the Company purchased 96 Nvidia H100 GPUs installed in Dell servers in December 2023.

The Company purchased an additional 248 Nvidia H100 GPUs installed in SuperMicro servers with InfiniBand, and also 504 Nvidia H200 GPUs installed in Super Micro servers with InfiniBand.

The Company currently operates approximately 4,300 Nvidia A-series GPUs (previously 4,650) since the Company found optimal configuration for certain Al application to have 8 GPUs per server for the Nvidia A40, instead of 10 GPUs per server for the A5000 and A4000. Overall, the Company still has 480 Supermicro Servers operating a total of 4,300 GPUs in Tier 3 data centers in Quebec and Stockholm. The Company has found growing demand for the A40 GPU, and thus the majority of the 480 SuperMicro servers now run 8 Nvidia A40 GPUs.

The Company for the year ended March 31, 2025 realized \$10.0 million of revenue from the HPC business.

In total the Company is operating approximately 5,150 Nvidia GPUs as of this report date, primarily comprised of the 344 Nvidia H100 GPU, 504 Nvidia H200 GPUs and approximately 4,300 Nvidia Aseries GPUs (A40s and A5000).

On May 27th, 2025, the Company announced it had reached \$20M ARR target for the HPC business. The Company has realized peak daily revenue of \$63,000 from the HPC business, which is approximately \$23M ARR.

Since the Company uses a business-to-business model, it does not control the customer engagement and marketing of the marketplace platforms where the GPUs are rented, there can be fluctuations in the demand outside of the Company's control. There are fixed costs associated with operating in a Tier 3 data center, and as such the operating margins can also vary if revenue drops, with certain fixed costs in place.

The Company previously noted it had elected to sell some A-Series GPUs which were not being used for HPC, to realize a positive return on investment from the sales price combined with the operating income of these GPU cards during their lifecycle. Accordingly, the Company has recorded a gain on the sale of equipment for the year ended March 31, 2025, on the sale of these GPU cards which were fully depreciated. The revenue generated from the operation of these GPU cards combined with the proceeds on sale, exceeded the original purchase price, and accordingly represent an accretive investment with a positive return on investment. The Company used these proceeds to purchase next generation Nvidia GPU hardware to expand towards its \$20 million annualized revenue target for calendar H1 2025. On December 23, 2024, the Company announced the purchase of a 32 node HGX cluster of Nvidia H100 GPUs (totalling 248 GPUs) with Infiniband, and a 64 node HGX cluster of Nvidia H200 GPUs (totalling 504 GPUs) with Infiniband as well. The 31 node H100 cluster was expected to add approximately \$4 million of revenue annually once fully rented to customers, and the H200 cluster is expected to add approximately \$9 million of revenue annually once fully rented to customers. Thus, in addition to the previous run-rate revenue of \$10 million (prior fiscal quarter of \$2.5 million translates to \$10 million of annualized HPC revenue), once fully deployed the Company expected HPC annualized revenues of approximately \$23 million. Thus, in effect, since peak daily revenues of \$63,000 were realized, the \$23M million ARR target has been reached.

Management's Discussion and Analysis of Financial Condition and Results of Operations For the year ended March 31, 2025 (In thousands of US Dollars, except share amounts)



2023 Business Objectives and Milestones

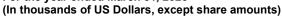
The following table sets forth the business objective and milestones contemplated by the amended and restated short form base shelf prospectus dated May 1, 2023, the progress of achieving these milestones, and a comparison of the actual costs spent against the estimated costs, other than those objective and milestones that the Company has previously announced or disclosed as having been completed or achieved.

Business Objective / Milestone	Status	Estimated Costs	Expenditures to Date
Upgrade fleet of ASIC Miners to an efficiency of 30 J/TH ⁽¹⁾	Complete, with more machines purchased than initially budgeted due to attractive deals in the market for low \$/TH	\$30 million	Approximately \$31 million
Review sites for potential expansion opportunities with 40 MW of available power capacity	The Company acquired a 6 MW site in Sweden in fiscal 2024 and signed a 100 MW PPA in Paraguay as announced in July 2024 for its facility under construction in Valenzuela, Paraguay. The Company is continuing to evaluate further sites.	\$75 million to \$85 million	\$43 million
Expand revenue from HPC line of operations by a factor of 10	All equipment required to complete this milestone is installed and operating, and as of the date hereof the Company has expanded the HPC line of operations by a factor of 10 (that is growing from \$1 million to \$10 million ARR). For the year ended March 31, 2025, the Company reported revenue of \$10 million.	\$5.3 million	\$10.8 million

Notes:

⁽¹⁾ Note that there is considerable overlap between the goals of increasing efficiency, increasing hashrate, and acquiring new miners.

Management's Discussion and Analysis of Financial Condition and Results of Operations For the year ended March 31, 2025





CONSOLIDATED RESULTS OF OPERATIONS ON A QUARTERLY BASIS

	Q4 2025	Q3 2025	Q2 2025	Q1 2025		Q4 2024
Revenue from digital currency mining	\$ 28,148	\$ 26,687	\$ 20,765	\$ 29,636	\$	35,071
High performance computing hosting	3,013	2,542	1,883	2,605		1,810
	31,161	29,229	22,648	32,241		36,881
Operating and maintenance	(21,787)	(23,465)	(21,903)	(21,004))	(20,919)
High performance computing service fees	(596)	(487)	(345)	(544))	(381)
Depreciation	(17,967)	(18,050)	(15,379)	(13,094)		(16,185)
	(9,189)	(12,773)	(14,979)	(2,401))	(604)
Gross operating margin	8,778	5,277	400	10,693		15,581
Gross operating margin % (1)	28%	18%	2%	33%)	42%
Gross margin %	(29%)	(44%)	(66%)	(7%))	(2%)
Revaluation of digital currencies (2)	(26,416)	77,386	4,646	(21,942))	59,436
General and administrative	(5,260)	(4,564)	(3,381)	(3,443))	(3,176)
Foreign exchange (loss) gain	(1,046)	(4,695)	1,786	(1,152))	1,312
Share based compensation	(4,639)	(3,526)	(2,234)	(489))	(599)
Unrealized (loss) gain on investments	(6,699)	9,651	8,383	7,732		127
Realized loss on investments	-	(311)	-	-		-
Change in fair value of derivatives	2,028	489	520	615		217
Provision on sales tax receivables	-	-	966	-		(1,846)
Gain on sale of mining assets	2,060	6,924	5,190	4,319		1,316
Other (expenses) income	(33)	122	131	126		16
Finance expense	(596)	(419)	(630)	(645)		(706)
Tax expense	 (3,159)	(123)	 (318)	(1,008)	_	(1,017)
Net (loss) income from continuing operations	\$ (52,949)	\$ 68,161	\$ 80 \$	(18,288)) \$	54,476
EBITDA (1)	\$ (31,227)	86,753	\$ 16,407	(-,-		72,384
Adjusted EBITDA (1)	\$ (30,676)	\$ 82,866	\$ 11,965	(7,986)) \$	73,296

- (1) Non-GAAP measure. A reconciliation to its nearest GAAP measures is provided under "Reconciliations of Non-GAAP Financial Performance Measures" below.
- (2) Revaluation is calculated as the change in value (gain or loss) on the coin inventory. When coins are sold, the net difference between the proceeds and the carrying value of the digital currency (including the revaluation), is recorded as a gain (loss) on the sale of digital currencies.

RESULTS FOR THE THREE MONTHS ENDED MARCH 31, 2025 COMPARED TO THE THREE MONTHS ENDED MARCH 31, 2024

Revenue:

- Revenue from digital currency mining was \$28.1 million for the current period compared to \$35.1 million in the prior period. The Company mined 303 BTC compared to 658 BTC in the comparative prior period as a result of the Bitcoin Halving on April 20, 2024, which halved the miner rewards from 6.25 BTC to 3.125 BTC per block. The main reasons for the decrease was the miner rewards were halved and the increase in network difficulty of an average of 111.2T during the current period compared to 77.4T in the comparative period, even with a higher average Bitcoin price during the current period of \$93,590 compared to \$53,173 in the comparative prior period.
- Revenue from high performance computing hosting was \$3.0 million for the current period compared to \$1.8 million in the prior period. This increase can mainly be attributed to the deployment of the Nvidia H100 GPU cluster in the current period that was acquired in Q3F25. In addition, the revenue from the GPUs will vary based on the market demand from the GPU marketplace aggregators where these GPUs are listed.

Cost of sales:

 Operating and maintenance costs for digital currency mining were \$20.2 million for the current period compared to \$19.7 million in the prior period. These costs consisted of fees paid to suppliers (including local electricity providers), as well as service providers to operate our data centers. These costs include daily monitoring and maintenance and all other costs directly related to the maintenance and operation

Management's Discussion and Analysis of Financial Condition and Results of Operations For the year ended March 31, 2025 (In thousands of US Dollars, except share amounts)

hashrate resulting in an increase in electricity costs during the period.



• Operating and maintenance costs for high performance computing hosting were \$1.6 million for the current period compared to \$1.2 million in the prior period. These costs consisted of fees paid to suppliers, service providers to operate our data centers and all other costs directly related to the maintenance and operation of the data center equipment. The increase is attributable to the Company's expanded infrastructure, including ongoing operations at Tier 3 facilities in Montreal and Stockholm.

of the data center equipment. The main reason for the increase was an increase in the Company's global

- High performance computing service fees are fees from GPU marketplace aggregators where these GPUs are listed and will vary based on the market demand in connection with the revenue from high performance computing hosting. The service fees were \$0.6 million for the current period compared to \$0.4 million for the prior period.
- Depreciation was \$18.0 million for the current period compared to \$16.2 million in the prior period. The
 increase was mainly attributable to additions as the Company upgraded its fleet of ASIC machines.

Gross operating margin and gross margin:


- The gross operating margin from digital currency mining was \$8.0 million in the current period compared
 to \$15.4 million in the prior period. Gross operating margin is directly impacted by digital currency prices
 and the network difficulty level as this impacts revenue from mining operations. The main reason for the
 decrease was an increased difficulty level and lower rewards after the halving event.
- The gross operating margin from high performance computing hosting was \$0.8 million in the current period compared to \$0.2 million in the prior period. The increase in the gross margin is mainly due to the results of the above noted items under revenue and cost of sales.
- The gross margin was \$8.8 million in the current period compared to \$15.6 million in the comparative prior period. The decrease in the gross margin is mainly due to the results of the above noted items under revenue and cost of sales.

Revaluation of digital currencies:

• The Company recognized a loss on revaluing its digital currencies of \$23.5 million compared to a gain of \$57.9 million in the prior comparative period. The Company mainly holds Bitcoin as a digital currency. During the current period end price of Bitcoin decreased from an average price of \$98,344 in December 2024 to \$85,138 in March 2025, whereas, the price of Bitcoin increased from an average price of \$42,355 in December 2023 to \$67,381 in March 2024. In addition, the Company sold digital currencies and received proceeds of \$81.5 million during the current period which resulted in the recording of a loss on such sale of \$2.9 million. In the prior comparative period, the Company recorded proceeds of \$4.8 million and recognized a gain on such sales of \$1.6 million.

Other items:

- General and administrative expenses were \$5.3 million in the current period compared to \$3.2 million in the prior period. Professional, advisory and consulting expenses increased by \$0.8 million; marketing expense increased by \$0.4 million; office, administration, and regulatory expenses increased by \$0.6 million, management fees, salaries, and wages increased by \$0.4 million.
- Foreign exchange loss was \$1.0 million in the current period compared to a gain of \$1.3 million in the prior period due to the movement in exchange rates. The Company operates in multiple jurisdictions and is exposed to foreign currency fluctuations.
- Share based compensation expense was \$4.6 million in relation to the options and restricted share units
 vested in the period compared to \$0.6 million in the prior comparative period. The increase is mainly
 due to a grant of 1,117,000 RSU during the current period, amortization of 2,491,000 RSU granted on
 July 18, 2024, and 2,442,000 RSU granted on November 5, 2024.
- Unrealized loss on investments was \$6.7 million compared to an unrealized gain of \$0.1 million in the
 prior period. The Company holds several investments some of which are traded in the active markets
 which fluctuate from time to time in value. The Company purchased shares of a public company totalling
 \$0.1 million in the current period.





- Change in fair value of derivatives was a gain of \$2.0 million compared to a gain of \$0.2 million in the prior period. The derivative component is re-valued each reporting period using the Black-Scholes option pricing model.
- Provision on sales tax receivable was \$nil compared to a loss \$1.8 million in the prior period. In the prior
 comparative period, the Company performed a review of the assessment over Sales tax receivables,
 examining the history of claims and payments received from various authorities, together with regulatory
 requirements. As a result, the Company determined that there is uncertainty over the collection of certain
 amounts and recorded a provision of \$1.8 million for these receivables.
- Gain on equipment sales was \$2.1 million compared to a gain of \$1.3 million in the prior period. The Company disposes of older generation ASIC mining equipment and legacy GPU cards that are nearly or fully depreciated as opportunities present themselves as part of upgrading its data center equipment.
- Other expense was \$33 in the current period compared to other income of \$16 in the prior period.
- Finance expense was \$0.6 million in the current period compared to \$0.7 million in the prior period. This includes interest and accretion on the convertible debt, loans payable and the term loan.
- Tax expense was \$3.2 million in the current period compared to an expense of \$1.0 million in the prior period. The main reason for the increase is due to the tax attributes available compared to the prior period.

Management's Discussion and Analysis of Financial Condition and Results of Operations For the year ended March 31, 2025 (In thousands of US Dollars, except share amounts)



CONSOLIDATED RESULTS OF OPERATIONS ON A PERIOD END BASIS

2025	2024
\$ 105,236 10,043 115,279	\$ 111,044 3,421 114,465
(88,159) (1,972) (64,490) (39,342)	(76,308) (635) (63,599) (26,077)
25,148 22% (34%)	37,522 33% (23%)
33,674	81,835
(16,648) (5,107) (10,888) 19,067 (311) 3,652 966 18,493 346 (2,290) (4,608)	(13,204) 2,054 (7,249) 3,743 - 362 (6,777) 1,081 (59) (3,024) (6,185) \$ 26,500
	\$ 105,236 10,043 115,279 (88,159) (1,972) (64,490) (39,342) 25,148 22% (34%) 33,674 (16,648) (5,107) (10,888) 19,067 (311) 3,652 966 18,493 346 (2,290)

⁽¹⁾ Non-GAAP measure. A reconciliation to its nearest GAAP measures is provided under "Reconciliations of Non-GAAP Financial Performance Measures" below.

⁽²⁾ Revaluation is calculated as the change in value (gain or loss) on the coin inventory. When coins are sold, the net difference between the proceeds and the carrying value of the digital currency (including the revaluation), is recorded as a gain (loss) on the sale of digital currencies.

Management's Discussion and Analysis of Financial Condition and Results of Operations For the year ended March 31, 2025



(In thousands of US Dollars, except share amounts)

RESULTS FOR THE YEAR ENDED MARCH 31, 2025 COMPARED TO THE YEAR ENDED MARCH 31, 2024

Revenue:

- Revenue from digital currency mining was \$105.2 million for the current period compared to \$111.0 million in the prior period. The Company mined 1,414 BTC compared to 3,123 BTC in the comparative prior period as a result of the Bitcoin Halving on April 20, 2024, which halved the miner rewards from 6.25 BTC to 3.125 BTC per block. The main reasons for the decrease was the miner rewards were halved and the network difficulty was an average of 95.7T in the current period compared to 61.2T in the comparative period, even with a higher average Bitcoin price during the current period of \$75,881 compared to \$36,351 in the comparative prior period.
- Revenue from high performance computing hosting was \$10.0 million for the current period compared to \$3.4 million in the prior period. The revenue from the GPUs will vary based on the market demand from the GPU marketplace aggregators where these GPUs are listed. However, the Company specifically saw an increased demand for A40 GPUs and increased its deployment of A40 GPUs in order to capture this demand which led to increased revenue in that segment. Additionally, the Company brought online a cluster of Nvidia H100 GPUs in Q425 as part of its deployment of newer generation hardware, which helped the Company achieve its \$10 million target.

Cost of sales:

- Operating and maintenance costs for digital currency mining were \$82.0 million for the current period compared to \$73.6 million in the prior period. These costs consisted of fees paid to suppliers (including local electricity providers), as well as service providers to operate our data centers. These costs include daily monitoring and maintenance and all other costs directly related to the maintenance and operation of the data center equipment. The main reason for the increase was an increase in the Company's global hashrate resulting in an increase in electricity costs during the period. Also contributing to the cost was the abolishment of the energy tax reduction in Sweden for data centers which occurred on July 1, 2023.
- Operating and maintenance costs for high performance computing hosting were \$6.1 million for the
 current period compared to \$2.7 million in the prior period. These costs consisted of fees paid to
 suppliers, service providers to operate our data centers and all other costs directly related to the
 maintenance and operation of the data center equipment. The increase is attributable to the Company's
 expanded infrastructure, including ongoing operations at Tier 3 facilities in Montreal and Stockholm.
- High performance computing service fees are fees from GPU marketplace aggregators where these GPUs are listed and will vary based on the market demand in connection with the revenue from high performance computing hosting. The service fees were \$2.0 million for the current period compared to \$0.6 million for the prior period.
- Depreciation was \$64.5 million for the current period compared to \$63.6 million in the prior period. The change is nominal and due to timing in conjunction with additions and disposals in the current period.

Gross operating margin and gross margin:

- The gross operating margin from digital currency mining was \$23.2 million in the current period compared to \$37.5 million in the prior period. Gross operating margin is directly impacted by digital currency prices and the network difficulty level as this impacts revenue from mining operations.
- The gross operating margin from high performance computing hosting was \$2.0 million in the current period compared to \$48 in the prior period. The increase in the gross margin is mainly due to the results of the above noted items under revenue and cost of sales.
- The gross margin was a gain of \$25.1 million in the current period compared to a gain of \$37.5 million in the comparative prior period. The decrease in the gross margin is mainly due to the results of the above noted items under revenue and cost of sales.

Management's Discussion and Analysis of Financial Condition and Results of Operations For the year ended March 31, 2025 (In thousands of US Dollars, except share amounts)



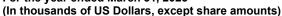
Revaluation of digital currencies:

• The Company recognized a gain on revaluing its digital currencies of \$37.4 million compared to a gain of \$77.2 million in the prior comparative period. The Company mainly holds Bitcoin as a digital currency. During the current period end price of Bitcoin increased from an average price of \$66,247 in April 2024 to \$85,138 in March 2025, whereas, the price of Bitcoin increased from an average price of \$28,854 in April 2023 to \$67,381 in March 2024. In addition, the Company sold digital currencies and received proceeds of \$119.6 million during the current period which resulted in the recording of a loss on such sale of \$3.7 million. In the prior comparative period, the Company recorded proceeds of \$97.2 million and recognized a gain on such sales of \$4.6 million.

Other items:

- General and administrative expenses were \$16.6 million in the current period compared to \$13.2 million in the prior period. Management fees, salaries, and wages increased by \$1.4 million, marketing expense increased by \$0.9 million and office, administration, and regulatory expenses increased by \$0.7 million, and professional, advisory and consulting expenses increased by \$0.5 million.
- Foreign exchange loss was \$5.1 million in the current period compared to a gain of \$2.1 million in the
 prior period due to the movement in exchange rates. The Company operates in multiple jurisdictions
 and is exposed to foreign currency fluctuations.
- Share based compensation expense was \$10.9 million in relation to the options and restricted share units vested in the period compared to \$7.2 million in the prior comparative period. The increase is on the account of the amortization of previous grants in prior periods, and grants of 2,491,000 on July 18, 2024, 2,442,000 RSU on November 5, 2024 and 1,117,000 on February 14, 2025.
- Unrealized gain on investments was \$19.1 million compared to an unrealized gain of \$3.7 million in the
 prior period. The Company holds several investments some of which are traded in the active markets
 which fluctuate from time to time in value. The Company purchased shares of a public company totalling
 \$1.5 million in the current period.
- Realized loss on investments was \$0.3 million compared to \$nil in the prior period. The Company sold shares in a public company for proceeds of \$1.8 million with cost base of \$2.1 million.
- Change in fair value of derivatives was a gain of \$3.7 million compared to a gain of \$0.4 million in the
 prior period. The derivative component is re-valued each reporting period using the Black-Scholes
 option pricing model.
- Provision on sales tax receivable was a recovery of \$1 million compared to a provision of \$6.8 million in the prior period. The Company performed a review of the assessment over Sales tax receivables, examining the history of claims and payments received from various authorities, together with regulatory requirements. As a result, the Company determined certain amounts recoverable and recorded a recovery of the provision of \$1.3 million for these receivables, net of an additional provision amount of \$0.3 million during the period. For the prior comparative period, the Company determined that there is uncertainty over the collection of certain amounts and recorded a provision of \$6.8 million for these receivables.
- Gain on equipment sales were \$18.5 million compared to a gain of \$1.1 million in the prior period. The
 Company disposes of older generation ASIC mining equipment and legacy GPU cards that are nearly
 fully depreciated as opportunities present themselves as part of upgrading its fleet of data center
 equipment.
- Other income was \$346 in the current period compared to other expenses of \$59 in the prior period.
- Finance expense was \$2.3 million in the current period compared to \$3.0 million in the prior period. This includes interest and accretion on the convertible debt, loans payable and the term loan.
- Tax expense was \$4.6 million in the current period compared to an expense of \$6.2 million in the prior period. The main reason for the decrease is due to the tax attributes available compared to the prior period.

Management's Discussion and Analysis of Financial Condition and Results of Operations For the year ended March 31, 2025





CONSOLIDATED BALANCE SHEET

	March 31,	March 31,
	2025	2024
Cash	\$ 23,375	\$ 9,678
Amounts receivable and prepaids	15,343	6,929
Investments	24,136	6,974
Derivative asset	1,300	-
Digital currencies	181,146	161,645
Plant and equipment	202,848	95,356
Long term receivable	3,017	2,595
Deposits, net of provision	74,887	15,917
Right of use asset	5,546	7,588
TOTAL ASSETS	\$ 531,598	\$ 306,682
Accounts payable and accrued liabilities Current portion of convertible loan - liability component Current portion of lease liability Acquisition loan payable Term loan Current portion of loans payable Warrant liability Current income tax liability Convertible loan - liability component Convertible loan - derivative component Loans payable Lease liability	\$ 15,377 1,871 2,645 31,000 3,558 2,792 760 7,954 - - 10,200 3,095	\$ 10,595 1,679 2,304 - 5,608 2,792 - 4,148 1,875 120 10,400 5,334
Lease liability Deferred tax liability	3,095	5,334 2,415
TOTAL LIABILITIES	\$ 82,461	\$ 47,270

The following is a summary of key balance sheet items:

Cash

 Cash as at March 31, 2025, was \$23.4 million, an increase of \$13.7 million from the prior year. Refer to the Liquidity and Capital Resources section below for details on changes in cash.

Amounts receivable and prepaids

Amounts receivable and prepaids increased by \$8.4 million mainly as a result of an increase in prepaids
of \$1.8 million, and an increase in GST/VAT receivable by \$7.5 million offset with a decrease in trade
receivables of \$0.9 million.

Investments

• The Company holds a number of investments some of which are traded in active markets. As a result, these investments fluctuate in value from time to time. Investments increased by \$17.2 million from the prior year mainly due to a mark to market on these investments, net of additions and disposals. In the current period, the Company purchased investments of \$1.5 million and sold investment holdings of \$1.8 million.

Digital currencies

Digital currencies at March 31, 2025 mainly consisted of 2,201 Bitcoin (March 31, 2024 – 2,287 Bitcoin).
 The increase in digital currencies was mainly due to a higher BTC price at period end compared to March 31, 2024.

Management's Discussion and Analysis of Financial Condition and Results of Operations For the year ended March 31, 2025



(In thousands of US Dollars, except share amounts)

Plant and equipment

Plant and equipment increased by \$107.5 million mainly due to additions to upgrade the Company's
ASIC fleet and expanding the HPC business totalling \$133.9 million, in addition to the acquisition of
assets in Paraguay of \$58.0 million, offset by depreciation of \$64.5 million during the period. The
remainder of the change is a result of foreign exchange and disposal of equipment.

Long term receivable

 Long term receivable consists of value added tax receivables and a receivable on the sale of a subsidiary. The balance increased by \$0.4 million due to an increase in value added tax receivables in Sweden.

Derivative asset

• The Company entered into an equipment purchase agreement during fiscal year 2025 which was amended in March 2025 to provide the Company with the right to pay for the equipment deposit using Bitcoin and if the Company chose to do so it would receive the right to repurchase the bitcoin in the future for a fixed price. On March 7, 2025, the Company issued \$16 million of Bitcoin as a deposit on equipment and receive the right to buy back the bitcoin on either June 7, 2025 or September 5, 2025. If the Company does not exercise the option on June 7, 2025, it loses the right to exercise the option on September 5, 2025. This option has been recorded as a derivative asset at March 31, 2025 valued at \$1.3 million.

Deposits

Deposits mainly consist of equipment deposits and increased by \$59.0 million during the period. The
increase is mainly due to amounts prepaid for ASIC miner orders and related as the Company upgrades
its ASIC fleet and prepares for its expansion into Paraguay by \$52.3 million and an increase in deposit
amounts paid to the Administración Nacional de Electricidad ("ANDE") of \$6.5 million in relation to the
100 MW and 200 MW facilities in Paraguay.

Right of use assets

 Right of use assets decreased by \$2.0 million mainly due to amortization expense of \$2.4 million, offset by additions and foreign exchange of \$0.4 million during the period.

Accounts payable and accrued liabilities

Accounts payable and accrued liabilities increased by \$4.8 million during the period. The increase is
partly due to \$2.4 million of equipment that was delivered but payable with net60 terms. The outstanding
amount has been paid as of the date of this report for the equipment. The remainder of the increase is
part of normal course of operations and due to timing of billings and payments.

Term Ioan

- As part of the Atlantic acquisition the Company acquired a \$11.0 million term loan ("Atlantic Term Loans"). The Atlantic Term Loans were made up of two discrete balances; Term Loan 1 and Term Loan 2; and the total facility bears interest at 3.33% per annum and had a maturity date of June 30, 2024. The Company renewed Term Loan 1 over a 1 year term bearing interest at 5.31% with a balance remaining of C\$4.2 million, and Term Loan 2 was renewed at 5.15% over a 2 year term with a balance remaining of C\$2.6 million.
- The Atlantic Term Loans decreased by \$2.0 million as a result of the repayment of principal amounts during the period.
- The foregoing Atlantic Term Loans have financial ratios and minimum tangible asset covenants that must be maintained by HIVE Atlantic Datacentres Ltd. As at March 31, 2025, the covenant to maintain a ratio of total debt to tangible net worth equal to or less than 2:1 (the "Net Worth Covenant") was not met. The outstanding balance is presented as a current liability as at March 31, 2025. The Company is not in breach of any other covenants in relation to the Atlantic Term Loans. The Atlantic Term Loans include an unlimited guarantee from the Company. See "SUBSEQUENT EVENTS" section in regards to the covenant amendment from the lender.

Warrant liability

 As part of the change in the functional currency of HIVE Digital Technologies Ltd. from the Canadian dollar to the U.S. dollar during the year ended March 31, 2025, all of the Company's issued and outstanding warrants were reclassified from equity to liability. The warrants have strike prices

Management's Discussion and Analysis of Financial Condition and Results of Operations For the year ended March 31, 2025 (In thousands of US Dollars, except share amounts)



denominated in Canadian dollars and are not indexed to the Company's stock because of the change in functional currency. The warrant is re-valued each reporting period. As at March 31, 2025, the warrant liability was revalued at \$760 using the Black-Scholes option pricing model.

Current income tax liability

• The Company's current income tax liability increased by \$3.8 million as a result of taxable income in its operations in Sweden and Canada after the use of its tax attributes within those jurisdictions.

Convertible loan

- The convertible loan liability component decreased by \$1.7 million as a result of repayments toward the principal portion of the loan during the period.
- The convertible loan derivative component is re-valued each reporting period using the Black-Scholes option pricing model. Prior to the Company's change in functional currency on April 1, 2024, the Company determined that the Convertible Loan contained an embedded derivative, and that the conversion feature does not qualify as equity as it does not satisfy the "fixed for fixed" requirement as the number of potential common shares to be issued is contingent on a variable carrying amount for the financial liability. The financial liability is variable because the functional currency of Hive Digital Technologies Ltd. is Canadian dollars and the Convertible Loan is denominated in U.S. dollars, therefore the number of common shares to be issued depends on the foreign exchange rate at the date of settlement. Consequently, the conversion feature was classified as a derivative liability. As of April 1, 2024, the conversion feature valued at \$120 was reclassified to equity.

Loans payable

The Company incurred a loan as part of the sale of the net assets of Boden Technologies AB. The loan
facility bears interest at the Swedish government borrowing rate plus 1% per annum and has a maturity
date of December 31, 2035. The decrease of \$0.2 million is mainly due to the repayment of principal
and interest offset by accrued interest during the current period and foreign exchange.

Lease liability

The lease liabilities mainly decreased by \$1.9 million mainly as a result of lease payments made of \$2.7 million during the period net of additions and foreign exchange of \$0.8 million during the current period.

Deferred tax liability

• The Company's deferred tax liability at March 31, 2025 increased by \$0.8 million as a result of the changes in the tax attributes and balances within the jurisdictions for the operational subsidiaries in which they operate, including \$0.6 million in deferred tax liability in connection with the Zunz S.A. asset acquisition.

Management's Discussion and Analysis of Financial Condition and Results of Operations For the year ended March 31, 2025





SUMMARY OF QUARTERLY RESULTS

The following tables summarize the Company's financial information for the last eight quarters in accordance with GAAP:

	Q4 2025 \$	REVISED Q3 2025 \$	REVISED Q2 2025 \$	REVISED Q1 2025 \$
Revenue	31,161	29,229	22,648	32,241
Net (loss) income	(52,949)	68,161	80	(18,288)
Basic (loss) income per share	(0.34)	0.53	0.00	(0.17)
Diluted (loss) income per share	(0.34)	0.52	0.00	(0.16)

	REVISED Q4 2024 \$	REVISED Q3 2024 \$	REVISED Q2 2024 \$	REVISED Q1 2024 \$
Revenue	36,881	31,252	22,767	23,565
Net income (loss)	54,476	12,546	(28,747)	(11,775)
Basic income (loss) per share	0.55	0.14	(0.34)	(0.14)
Diluted income (loss) per share	0.55	0.14	(0.34)	(0.14)

LIQUIDITY AND CAPITAL RESOURCES

The Company commenced earning revenue from digital currency mining in mid-September 2017. The Company has been reliant on external financing to take advantage of growth opportunities while preserving its cryptocurrency assets. The Company's ability to continue as a going concern is dependent on the Company's ability to efficiently mine and liquidate digital currencies and its profitability in its HPC business revenue stream.

As at March 31, 2025, the Company had a working capital balance of \$179.3 million (March 31, 2024 – \$158.1 million) and has sufficient cash to fund its current operating and administrative costs.

The net change in the Company's cash position as at March 31, 2025 as compared to March 31, 2024 was an increase of \$13.7 million as a result of the following cash flows:

- Cash provided by operating activities of \$16.8 million;
- Cash used in investing activities of \$183.8 million related to the purchase of equipment, and deposits on equipment; and
- Cash provided by financing activities of \$180.7 million from share issuances, net of cash used for lease and debt payments.

As at March 31, 2025, the contractual maturities of financial and other liabilities, including estimated interest payments, are as follows:

	ntractual sh flows	w	ithin 1 year	1 to 3 years	3 to	o 5 years	5+ years
Accounts payable	\$ 12,623	\$	12,623	\$ -	\$	_	\$ -
Term loan	3,558		3,558	-		-	-
Convertible loan	2,429		2,429	-		-	-
Lease commitments	6,145		2,899	2,995		251	-
Loans payable and interest	14,938		2,894	2,655		2,533	6,856
Total	\$ 39,693	\$	24,403	\$ 5,650	\$	2,784	\$ 6,856

Management's Discussion and Analysis of Financial Condition and Results of Operations For the year ended March 31, 2025





DIVIDENDS

The Company has never paid dividends. Payment of future dividends, if any, will be at the discretion of the Company's Board of Directors after taking into account many factors, including operating results, financial condition, and current and anticipated cash needs. All of the common shares in the capital of Company would be entitled to an equal share in any dividends declared and paid on a per share basis.

OFF-BALANCE SHEET ARRANGEMENTS

As of the date of this report, the Company does not have any off-balance sheet arrangements that have, or are reasonably likely to have, a current or future effect on the results of operations or financial condition of the Company.

OUTSTANDING SHARE DATA

At March 31, 2025 and at the date of this report, the following securities were outstanding:

			Exercise price
Total Outstanding as of:	March 31, 2025	Date of this report:	range:
Shares outstanding	165,615,186	201,254,305	
Restricted Share Units	7,102,412	9,899,412	
Stock options	3,311,300	2,711,300	C\$1.35 - C\$25.35
Warrants	3,220,000	3,220,000	C\$5.00 - C\$6.00

RECONCILIATIONS OF NON-GAAP FINANCIAL PERFORMANCE MEASURES

The Company has presented certain non-GAAP measures in this document. The Company believes that these measures, while not a substitute for measures of performance prepared in accordance with GAAP, provide investors an improved ability to evaluate the underlying performance of the Company. These measures do not have any standardized meaning prescribed under GAAP, and therefore may not be comparable to other issuers.

Gross Operating Margin

The Company believes that, in addition to conventional measures prepared in accordance with GAAP, it is helpful to investors to use the gross operating margin to evaluate the Company's performance and its ability to generate cash flows and service debt. The gross operating margin is defined as total revenue less direct cash costs, being operating and maintenance costs and high performance computing service fees. Accordingly, this measure does not have a standard meaning and is intended to provide additional information and should not be considered in isolation or as a substitute for measures of performance prepared in accordance with GAAP.

The following table provides illustration of the calculation of the gross operating margin for the last five quarters:

Calculation of Gross Operating Margi	n:	Q4 2025	Q3 2025	Q2 2025	Q1 2025	Q4 2024
Revenue (1)	\$	31,161	\$ 29,229	\$ 22,648	\$ 32,241	\$ 36,881
Less:						
Operating and maintenance costs:		(21,787)	(23,465)	(21,903)	(21,004)	(20,919)
HPC service fees:		(596)	(487)	(345)	(544)	(381)
Gross Operating Margin	\$	8,778	\$ 5,277	\$ 400	\$ 10,693	\$ 15,581
Gross Operating Margin %		28%	18%	2%	33%	42%

⁽¹⁾ As presented on the statements of (loss) income and comprehensive income (loss).

Management's Discussion and Analysis of Financial Condition and Results of Operations For the year ended March 31, 2025





Gross Mining Margin

The Company believes that, in addition to conventional measures prepared in accordance with GAAP, it is helpful to investors to use the gross mining margin to evaluate the Company's performance and its ability to generate cash flows and service debt. The gross mining margin is defined as revenue from digital currency mining less direct cash costs, being operating and maintenance costs related to these activities. Accordingly, this measure does not have a standard meaning and is intended to provide additional information and should not be considered in isolation or as a substitute for measures of performance prepared in accordance with GAAP.

Gross mining margin is directly impacted by Bitcoin price and Bitcoin network Difficulty (which are both publicly available statistics). The Difficulty is an integer value that is proportional to the number of hashes required to solve a block. Revenue is directly proportional to Bitcoin price, and inversely proportional to Difficulty.

The following table provides illustration of the calculation of the gross mining margin for the last five quarters:

Calculation of Gross Mining Margin:		Q4 2025	Q3 2025	Q2 2025	Q1 2025	Q4 2024
Revenue from digital currency mining	\$	28,148	\$ 26,687	\$ 20,765	\$ 29,636	\$ 35,071
Less: Mining operating and maintenance cost	s	(20,195)	(21,837)	(20,416)	(19,593)	(19,683)
Gross Operating Margin	\$	7,953	\$ 4,850	\$ 349	\$ 10,043	\$ 15,388
Gross Mining Margin %		28%	18%	2%	34%	44%

Gross Compute Margin

The Company believes that, in addition to conventional measures prepared in accordance with GAAP, it is helpful to investors to use the gross HPC margin to evaluate the Company's performance and its ability to generate cash flows and service debt for its HPC business. The gross HPC margin is defined as revenue from high performance computing hosting less direct cash costs, being operating and maintenance costs related to these activities and high performance computing service fees. Accordingly, this measure does not have a standard meaning and is intended to provide additional information and should not be considered in isolation or as a substitute for measures of performance prepared in accordance with GAAP.

The following table provides illustration of the calculation of the gross HPC margin for the last five guarters:

Calculation of Gross HPC Margin:	Q4 2025	Q3 2025	Q2 2025	Q1 2025	Q4 2024
High performance computing hosting Less:	\$ 3,013	\$ 2,542	\$ 1,883	\$ 2,605	\$ 1,810
HPC operating and maintenance costs:	(1,592)	(1,628)	(1,487)	(1,411)	(1,236)
HPC service fees:	(596)	(487)	(345)	(544)	(381)
Gross HPC Margin	\$ 825	\$ 427	\$ 51	\$ 650	\$ 193
Gross HPC Margin %	27%	17%	3%	25%	11%

EBITDA & Adjusted EBITDA

The Company uses EBITDA and Adjusted EBITDA as a metric that is useful for assessing its operating performance on a cash basis before the impact of non-cash items and acquisition related activities.

EBITDA is net income or loss from operations, as reported in profit and loss, before finance income and expense, tax and depreciation and amortization.





Adjusted EBITDA is EBITDA adjusted for by removing other non-cash items, including share-based compensation, non-cash effect of the revaluation of digital currencies and one-time transactions.

The following table provides illustration of the calculation of EBITDA and Adjusted EBITDA for the last five quarters:

		REVISED	REVISED	REVISED	REVISED
Calculation of EBITDA & Adjusted EBITDA:	Q4 F2025	Q3 F2025	Q2 F2025	Q1 F2025	Q4 F2024
Net (loss) income (1)	(52,949)	68,161	80	(18,288)	54,476
Add the impact of the following:					
Finance expense	596	419	630	645	706
Depreciation	17,967	18,050	15,379	13,094	16,185
Tax expense	3,159	123	318	1,008	1,017
EBITDA	(31,227)	86,753	16,407	(3,541)	72,384
Change in fair value of derivatives	(2,028)	(489)	(520)	(615)	(217)
Provision on sales tax receivables	-	-	(966)	-	1,846
Gain on sale of mining assets	(2,060)	(6,924)	(5,190)	(4,319)	(1,316)
Share-based compensation	4,639	3,526	2,234	489	599
Adjusted EBITDA	(30,676)	82,866	11,965	(7,986)	73,296

⁽¹⁾ As presented on the statements of (loss) income and comprehensive income (loss).

RELATED PARTY TRANSACTIONS

The Company entered into the following related party transactions not otherwise disclosed in these consolidated financial statements:

- (a) As at March 31, 2025, the Company had \$0.3 million due to the Executive Chairman, CEO and CFO (March 31, 2024 \$0.1 million) for the reimbursement of expenses included in accounts payable and accrued liabilities.
- (b) As at March 31, 2025, the Company had \$nil (March 31, 2024 \$nil) due to a company controlled by the Executive Chairman, a director of the Company included in accounts payable and accrued liabilities. For the year ended March 31, 2025, the Company paid \$0.45 million (March 31, 2024 \$0.3 million) to this company for marketing services.

Key Management Compensation

Key management personnel include those persons having authority and responsibility for planning, directing and controlling the activities of the Company as a whole. The Company has determined that key management personnel consist of members of the Company's Board of Directors and corporate officers.

For the year ended March 31, 2025, key management compensation includes salaries and wages paid to key management personnel and directors of \$1.2 million (2024 - \$1.2 million) and share-based payments of \$7 million (2024 - \$4.7 million).

CRITICAL ACCOUNTING POLICIES AND ESTIMATES

The Company has prepared the consolidated financial statements in accordance with GAAP. Significant accounting policies are described in Note 3 of the Company's financial statements as at and for the year ended March 31, 2025.

The preparation of financial statements in conformity with GAAP requires management to make estimates and assumptions that affect the reported amounts of assets and liabilities and disclosure of contingent assets and liabilities at the date of the financial statements and the reported amounts of expenses during the reporting period. Actual outcomes could differ from these estimates.

The Company's significant estimates and judgements are detailed in Note 2 to the consolidated financial statements for the year ended March 31, 2025.

Management's Discussion and Analysis of Financial Condition and Results of Operations For the year ended March 31, 2025 (In thousands of US Dollars, except share amounts)



DIGITAL CURRENCY AND RISK MANAGEMENT

Digital currencies are measured using level two fair values, determined by taking the rate from quoted price from the exchanges which the Company most frequently uses, with no adjustment.

Digital currency prices are affected by various forces including global supply and demand, interest rates, exchange rates, inflation or deflation and the global political and economic conditions. The profitability of the Company is directly related to the current and future market price of coins; in addition, the Company may not be able liquidate its inventory of digital currency at its desired price if required. A decline in the market prices for coins could negatively impact the Company's future operations. The Company has not hedged the conversion of any of its coin sales or future mining of digital currencies.

Digital currencies have a limited history and their fair value historically has been very volatile. Historical performance of digital currencies is not indicative of their future price performance. The Company's digital currencies currently mainly consist of Bitcoin. The table below shows the impact for every 5% variance in the price of Bitcoin on the Company's earnings before tax, based on the closing price as at March 31, 2025.

	Impact of 5	% variance in
		price
Bitcoin	\$	9,037

RISKS AND UNCERTAINTIES

The Company faces multiple risks that are related to both the general cryptocurrency business as well as the Company's business model. The risk factors described below summarize and supplement the risk factors contained in the Company's continuous disclosure filings including its annual information form for the year ended March 31, 2025, and this MD&A, all of which are available on SEDAR+ at www.sedarplus.ca and on the SEC's EDGAR system at www.sec.gov/EDGAR, and should be read in conjunction with the more detailed risk factors outlined therein. These risk factors are not a definitive list of all risk factors associated with an investment in the Company or in connection with its operations. Additional risks and uncertainties not presently known to the Company, or that are currently deemed immaterial, may also impair operations. If any such risks occur, the financial condition, liquidity and results of operations of the Company could be materially adversely affected.

The Company is exposed to risk related to the volatility/momentum pricing of any digital currency mined by the Company and held in inventory. Wide fluctuations in price, speculation, negative media coverage (highlighting for example, financial scandals related to crypto exchanges, regulatory actions and lawsuits against industry participants) and downward pricing may adversely affect investor confidence, and ultimately, the value of the Company's digital currency inventory which may have a material adverse affect on the Company, including an adverse effect on the Company's profitability from current operations. The Company currently holds Bitcoin primarily. Other coins that we mined using our GPU-based systems yield mining rewards in those cryptocurrencies, however, those coins were regularly exchanged for Bitcoin. As a result, the Company is more exposed to volatility in the Bitcoin market.

The Company may also be exposed to volatility in the cryptocurrency industry generally, including in sectors of the crypto industry that do not directly apply to the Company's mining business but that are integral to the cryptocurrency industry as a whole. Negative developments in any aspect of the crypto industry, including trading platforms, individual coins and exposure of scams, appear to affect the market perception of the

Management's Discussion and Analysis of Financial Condition and Results of Operations For the year ended March 31, 2025 (In thousands of US Dollars, except share amounts)



industry as a whole. As a result, the value of our stock and our Bitcoin assets may be subject to greater volatility stemming from industry developments not directly related to our mining business.

Regulatory action, particularly in the United States, may negatively affect the value of Bitcoin, which is the focus of our mining operations. Enforcement actions by the SEC or other regulators against trading platforms and exchanges may indirectly negatively affect the Company if these actions have the effect of limiting access to Bitcoin.

The Company currently has operations in Canada, Sweden and Paraguay and faces geopolitical risks. Geopolitical risk is the wide array of risks associated with conflict or tensions between states as well as events or trends with global or international dimensions that increase risks for the operations of companies. The Company's business and financial operations are susceptible to regional and global economic, geopolitical and regulatory changes. Geopolitical risk may lead to increased volatility in the global capital and energy markets, difficulty in conducting business in certain geographies, an increased threat of targeted cyber-attacks, and has the potential to introduce reputational risk. More broadly, the future of global trade remains uncertain, as countries look to decrease reliance on the global supply chain and nations with differing values. Increased protectionism and economic nationalism could reshape global alliances and financial systems as the supply of critical goods of economic and national importance (e.g., energy, critical minerals, semiconductors) remains one of the top priorities of governments. The Company continues to monitor these developments and others, and will assess the implications on its business.

The Company is also at risk due to the volatility of network hashrates (and lag between network hashrate and underlying cryptocurrency pricing), which may have an adverse effect on the Company's costs of mining. Failing to grow the Company's hashrate may result in failing to compete, and operations and revenue could suffer.

A key factor in the Company's profitability of its mining operations is the cost of electricity in the regions where the Company has mining operations. Energy costs generally are subject to government regulation, natural occurrences (including weather) and local supply and demand for energy. The availability and pricing of energy may be negatively affected by governmental or regulatory changes in energy policies in the countries and Provinces where we operate. In addition, the Company is exposed to negative impacts of changes in tax policy, such as, but not limited to, being precluded from claiming deductions for back input taxes or other specific taxes imposed on cryptocurrency mining, as well as risks of losing any existing energy rebates or tax rebates across all jurisdictions.

In particular, the Russian invasion Ukraine which began on February 24, 2022, is affecting the supply of oil and natural gas in Europe. While it is impossible to predict what ongoing affect the war in Ukraine could have on the Company's operations in Sweden, our energy pricing is currently buffered partially by our ability to enter into forward energy agreements for the purchase of electricity. Our Swedish operation utilizes approximately 43.5 MW of renewable hydroelectric energy, which represents approximately 12% of our global overall utilization of hydroelectric and geothermal energy.

The ability of the Company to secure any required financing to sustain operations and expansion plans will depend in part upon prevailing capital market conditions and business success. There can be no assurance that the Company will be successful in its efforts to secure any additional financing or additional financing on terms satisfactory to management. The Company's ability to utilize any at-the-market offering program (each, an "ATM Program") and the prices at which securities may be sold in each such ATM Program, as well as capital market conditions in general are not assured and there is share dilution resulting from an ATM Program and from other equity issuances. In general, volatile securities markets impacting security pricing unrelated to operating performance are unknown and are major factors in obtaining capital on terms which are economic or at all.

As a measure of security against hackers, the Company holds its Bitcoin in segregated, secure storage wallets, maintained by Fireblocks, a leading provider of crypto asset secure storage and management, which specializes in securely storing cryptocurrencies. HIVE has not pledged or staked our Bitcoin assets as collateral against debt or other obligations of any kind. HIVE's Bitcoin is not stored on any exchange. HIVE's

Management's Discussion and Analysis of Financial Condition and Results of Operations For the year ended March 31, 2025 (In thousands of US Dollars, except share amounts)



Bitcoin is never "staked" for mining purposes (See our definition of "Proof-of-Stake") or loaned to any third party.

Notwithstanding our proactive arrangements to protect our Bitcoin from hackers, there is no guarantee that our security measures, or the security measures of Fireblocks, will be effective. Cybersecurity is a challenge for the Bitcoin blockchain, cryptocurrencies in general and financial systems worldwide. The threat is magnified by the presence of state-sponsored criminals. While it is believed that historically state-sponsored criminal activity has been directed away from financial industry targets, there is no assurance that this tendency will continue. In addition, the lack of regulatory structure applicable to blockchains may make them more targetable.

The Company may not be able to access or liquidate its digital currency inventory at economic values, or, if one or more of our storage solutions fails or is compromised. In addition, due to the relative newness of the cryptocurrency industry and the regulatory environment in which conventional financial service providers operate, the Company may have restricted access to services available to more mainstream businesses (for example, banking services). The general acceptance and use of digital currencies may never gain widespread or significant acceptance in the broader financial services industry, which may materially adversely affect the value of the Company's digital currency inventory and the Company's long-term prospects.

From time to time, we liquidate BTC in order to generate cash for working capital. For brief periods, our Bitcoin must be transferred to an exchange in order to facilitate the sale. During such times when our BTC, or the cash proceeds of our BTC, is held by an exchange, there is risk related to the exchange, itself. A financial failure by the exchange could result in our losing some or all of the BTC and/or cash that is held by the exchange at the time of the failure. The Company makes best efforts to transact using exchanges that are most reliable and financially secure, however, there remains a risk of an exchange failure at a time when the Company's assets are in the exchange's custody.

The Company was negatively impacted by the Ethereum Merge on September 15, 2022 (the "Merge"), when Ethereum shifted from a "proof-of-work" mining protocol to a "proof-of-stake" blockchain. Since that date, the Company has ceased mining Ethereum and has liquidated its Ethereum holdings. While it appears unlikely that the Bitcoin blockchain, which is central to our business, could be modified in a fashion similar to the Merge, there is no assurance that subsequent technology or innovations will not negatively affect the Bitcoin blockchain or the profitability of mining Bitcoin.

There is also a risk that the Company could be negative affected by a Bitcoin halving event. Halving is a process designed to control the overall supply and reduce the risk of inflation in Bitcoin. At a predetermined block, the mining reward is cut in half. The Bitcoin blockchain has undergone four Halvings since its inception. Most recently, in April 2024, the Bitcoin Block Reward decreased from 6.25 BTC to 3.125 BTC per block and, consequently, the number of new Bitcoin issued to miners as a subsidy decreased from 900 per day to 450 per day, excluding transaction fees. While Halvings may thus have a significant negative short- to mediumterm impact on miners such as the Company, it is expected that market variables of Bitcoin price will adjust over time to ensure that mining remains profitable. The period of market normalization after the Bitcoin Halving to incentivizing profitability levels is unknown. A Bitcoin Halving is scheduled to occur once every 210,000 blocks, or roughly every four years, until the total amount of Bitcoin rewards issued reaches 21 million, which is expected to occur around 2140. The next Bitcoin Halving is expected to occur in April 2028. While Bitcoin prices have had a history of price fluctuations around Bitcoin Halvings, there is no guarantee that the price change will be favorable or would compensate for the reduction in mining reward. If Bitcoin price and difficulty do not maintain or continue their trend of adjusting to pre-Bitcoin halving profitability levels over time, or the period of market normalization after the Bitcoin Halving to pre-Bitcoin Halving profitability levels is too long, there is a risk that the Bitcoin Halving will render the Company unprofitable for a sustained time period such that it could be unable to continue as a going concern. In addition, the open-source structure of the Bitcoin network protocol means the developers to the protocol are generally not directly compensated for their contributions in maintaining and developing the protocol. A failure to properly monitor and upgrade the protocol could damage the Bitcoin network and an investment in our securities.

The Company also faces risk relating to the impact of the timing and exchange rate fluctuations resulting from the remittance and receipt back of value added taxes where applicable, as well as risks related to the

Management's Discussion and Analysis of Financial Condition and Results of Operations For the year ended March 31, 2025 (In thousands of US Dollars, except share amounts)



imposition and quantum of value added taxes in jurisdictions where the Company operates. Due to the newness of the industry, there exists the possibility that the tax treatment of digital currencies becomes less favourable, which could have a material adverse effect on the Company.

The Company may be required to sell its digital currency inventory (principally Bitcoin) in order to pay for its ongoing expenses. In particular, such expenses could include contractual obligations for equipment purchases and the cost of maintaining the Company's facilities. Such sales of our cryptocurrency assets may not be available at economic values. The sale of our digital currency assets to pay expenses may reduce the attractiveness of the Company as an investment, which would negatively impact our share price.

In recent years, the securities markets have experienced a high level of price and volume volatility, and the market price of securities of many companies, particularly those in cryptocurrency-focused businesses and those considered development stage companies (such as the Company), have experienced wide fluctuations in price. The market price of the Company's common shares fluctuates significantly in response to a number of factors, most of which the Company cannot control and many of which have not necessarily been related to the operating performance, underlying asset values or prospects of the Company. In addition, the price of cryptocurrency mining equipment is volatile and subject to severe swings as well as risks related to the concentration of manufacturing to only a few suppliers. This exposes to the company to the capital costs of ongoing equipment upgrades as cryptocurrency mining equipment and other necessary hardware are subject to malfunction, technological obsolescence and physical degradation.

Given the relative novelty of digital currency mining and associated businesses as compared with traditional industry sectors, historical data required by insurance carriers and designers of insurance products is insufficient. As a result, insurance covering crypto assets is generally not available, or uneconomical for the Company to obtain. Consequently, we may have inadequate insurance coverage as compared to companies in traditional long-standing industries. While the Company takes measures to mitigate against losses of physical equipment, facility damage and mined digital currency held in inventory, our insurance may be inadequate to cover such losses, especially the loss of digital currency. In particular, we may be unduly exposed to loss as a result of cybercrime (hacking).

In terms of regulatory risks, governments may take action in the future that prohibit or restrict the right to acquire, own, hold, sell, use, mine or trade digital currencies or exchange digital currencies for fiat currency. Such restrictions, while impossible to predict, could result in the Company liquidating its digital currencies inventory at unfavorable prices or constricting its mining operations or even relocating its operations to friendlier jurisdictions which may entail additional security risks. The Company may liquidate a portion of its digital currency inventory, partially, to mitigate the aforementioned risk.

The Company also has risks associated with the continually evolving tax and regulatory environments in the countries where we operate, as described more fully in this report. Any final decisions by tax or regulatory agencies with jurisdiction over the Company may have a material adverse impact on the Company's financial position and operations.

Some jurisdictions have taken steps to limit or disallow entirely the use of fossil fuels to generate energy for cryptocurrency mining. Some jurisdictions have indicated that in the event their electrical grids are over-taxed by demand for electricity, allocation of power to cryptocurrency mining would be one of the first allocations to be curtailed or eliminated during such periods of high demand. While the Company's facilities are located in jurisdictions that have historically been friendly to crypto mining and have adequately robust electrical grids, there is no assurance that such policies will continue. We note an increased preponderance of anti-crypto and anti-crypto-mining sentiment in many jurisdictions. In particular, the political environment in some jurisdictions may be subject to change as aging electrical grids are called upon to carry more electricity to meet seasonal demands and evolving demands related to the growth in electric vehicles increase in significance. Due to the fact that cryptocurrency mining is an energy-intensive undertaking, as a result grid operators and regulators may potentially restrict the ability of electricity suppliers to provide electricity to mining operations, increase taxes on the purchase of electricity used to mine bitcoin, or even fully or partially ban mining operations.

To the extent that cryptocurrency exchanges or other trading venues are involved in fraud or experience security failures or other operational issues, this could result in a reduction in cryptocurrency prices.

Management's Discussion and Analysis of Financial Condition and Results of Operations For the year ended March 31, 2025 (In thousands of US Dollars, except share amounts)



Cryptocurrency market prices depend, directly or indirectly, on the prices set on exchanges and other trading venues, which are new and, in most cases, largely unregulated as compared to established, regulated exchanges for securities, derivatives and other currencies.

The Company is developing a high performance computing (HPC) business segment. The continued development of existing and planned facilities is subject to various factors, and may be delayed or adversely affected by such factors beyond the Company's control, including delays in the delivery or installation of equipment by suppliers, difficulties in integrating new equipment into existing infrastructure, shortages in materials or labour, defects in design or construction, diversion of management resources, insufficient funding, or other resource constraints. Actual costs for development may exceed the Company's planned budget. Delays, cost overruns, changes in market circumstances and other factors may result in different outcomes than those intended. In addition, to remain competitive, the Company will continue to invest in hardware and equipment at its facilities required for maintaining the Company's HPC activities. Should competitors introduce new services/software embodying new technologies, the Company recognizes its hardware and equipment and its underlying technology may become obsolete and require substantial capital to replace such equipment. There can be no assurance that HPC hardware will be readily available when the need is identified.

The Company cautions that global uncertainty with respect to the worldwide outbreak of a contagious diseases or viruses such as COVID-19 virus and their effect on the broader global economy continues to be a concern. Future rapid spread of contagious diseases may have a material adverse effect on global economic activity and could result in volatility and disruption to global supply chains, operations, mobility of people and the financial markets, which could affect interest rates, credit ratings, credit risk, inflation, business, financial conditions, results of operations and other factors relevant to the Company.

Management's Discussion and Analysis of Financial Condition and Results of Operations For the year ended March 31, 2025 (In thousands of US Dollars, except share amounts)



CAUTION REGARDING FORWARD LOOKING INFORMATION

This Management Discussion and Analysis contains certain "forward-looking information" within the meaning of Canadian and United States securities legislation. Forward-looking information is based on the beliefs, estimates and opinions of the Company's management on the date the statements are made, and they involve a number of risks and uncertainties. Consequently, there can be no assurances that such statements will prove to be accurate and actual results and future events could differ materially from those anticipated in such statements.

Forward-looking information in this Management Discussion and Analysis includes information about the Company's use and profitability of the Company's computing power; plans for growth and scaling up strategies; development of a new high performance computing business, the Company's strategic partnerships; the cost of energy in each of the jurisdictions where we conduct mining operations; potential and existing regulation of the availability of electricity; potential regulatory developments, the Company's strategy to acquire, develop and operate data centers and potential alternative computing services; expected mining capacity; the Company's plans to manage its data centers and trading operations from Bermuda; the value of the Company's digital currency inventory; projected growth and estimates for the high performance computing business, the overall business goals and objectives of the Company, and other forward-looking information including but not limited to information concerning the intentions, plans and future actions of the Company.

The forward-looking information in this Management Discussion and Analysis reflects the current expectations, assumptions and/or beliefs of the Company based on information currently available to the Company. In connection with the forward-looking information contained in this Management Discussion and Analysis, historical prices of digital currencies; electricity pricing; the ability of the Company to mine digital currencies in an environment consistent with historical prices; and that there will be no regulation or law that will prevent the Company from operating its business as it currently is operated. The Company has also assumed that no significant events occur outside of the Company's normal course of business. Although the Company believes that the assumptions inherent in the forward-looking information are reasonable, forward-looking information is not a guarantee of future performance and accordingly undue reliance should not be put on such information due to the inherent uncertainty therein.

This Management Discussion and Analysis also contains a "financial outlook" in the form of gross operating margins, which are intended to provide additional information only and may not be an appropriate or accurate predictions of future performance and should not be used as such. The gross operating margins disclosed in this Management Discussion and Analysis are based upon management's best estimates but are inherently speculative and there is no guarantee that such assumptions and estimates will prove to be correct.

Risk factors that could cause future results to differ materially from those anticipated in these forward-looking statements and financial outlook are described in the "Risk Factors" section contained in this Management Discussion and Analysis, and the Risk Factors contained the Company's various filings on SEDAR+ (www.sedarplus.ca) and EDGAR (www.sec.gov/EDGAR). Readers are cautioned not to place undue reliance on forward-looking information or financial outlook, which speak only as of the date hereof or thereof. We undertake no obligation to publicly release the results of any revisions to forward-looking information or financial outlook that may be made to reflect events or circumstances after the date hereof or to reflect the occurrence of unanticipated events except as required by law.

INTERNAL CONTROLS OVER FINANCIAL REPORTING

Disclosure Controls and Procedures

Management of the Company, under the supervision of the Chief Executive Officer ("CEO") and Chief Financial Officer ("CFO") of the Company, have designed, or caused to be designed under their supervision, disclosure controls and procedures ("DC&P"), to provide reasonable assurance that:

i) material information relating to the Company is made known to them by others, particularly during the period in which the Annual Filings were prepared; and





ii) information required to be disclosed by the Company in the Annual Filings, interim filings or other reports filed or submitted by the Company under securities legislation was recorded, processed, summarized and reported within the time periods specified in securities legislation.

Management, under the supervision of the Company's CEO and CFO, evaluated, or caused to be evaluated, the effectiveness of the Company's DC&P as defined in National Instrument 52-109 - Certification of Disclosure in Issuer's Annual and Interim Filings as of March 31, 2025, and concluded that such DC&P were effective.

Internal control over financial reporting

Management, under the supervision of the CEO and CFO, is also responsible for establishing and maintaining adequate internal controls over financial reporting ("ICFR"). Management, under the supervision of the CEO and CFO, have designed, or caused to be designed under their supervision, ICFR to provide reasonable assurance regarding the reliability of financial reporting and the preparation of financial statements for external purposes in accordance with GAAP.

Management, under the supervision of the CEO and CFO of the Company, have evaluated the effectiveness of its ICFR as defined in National Instruments 52-109 - Certification of Disclosure in Issuer's Annual and Interim Filings. The control framework used for this evaluation was the Internal Control – Integrated Framework (2013) issued by the Committee of Sponsoring Organizations of the Treadway Commission Management, under the supervision of the Company's CEO and CFO, concluded that, as of March 31, 2025, the ICFR were effective and had no material weakness.

Changes in internal control over financial reporting

There were no changes in the Company's ICFR that materially affected, or were reasonably likely to materially affect, the Company's ICFR during the period beginning on January 1, 2025 and ended March 31, 2025.

Going forward, we are working to accelerate the response time to our requests to some of our departments for disclosure- related information. In response to various routine tax assessments and inquiries from the CRA, we are commencing a search for an expert in this field to provide additional support to the accounting and reporting team.

Limitation of DC&P and ICFR

All control systems contain inherent limitations, no matter how well designed. As a result, the Company's management acknowledges that its internal control over financial reporting will not prevent or detect all misstatements due to error or fraud. In addition, management's evaluation of controls can provide only reasonable, not absolute, assurance that all control issues that may result in material misstatements, if any, have been detected.

Additional information relating to the Company is available on SEDAR+ at www.sedarplus.ca and on EDGAR at www.sec.gov/EDGAR.

FURTHER INFORMATION

Additional information relating to the Company, including filings that the Company has made and may make in the future with applicable securities authorities, may be found on or through SEDAR+ at www.sedarplus.ca, EDGAR at www.sec.gov/EDGAR or the Company's website at www.hivedigitaltechnologies.com. Additional information, including directors' and officers' remuneration and indebtedness, principal holders of Company's securities and securities authorized for issuance under equity compensation plans, is also contained in the Company's most recent management information circular for the most recent annual meeting of Shareholders of the Company. In addition to press releases, securities filings and public conference calls and webcasts, the Company intends to use its investor relations page on its website as a means of disclosing material information to its investors and others and for complying with its disclosure obligations under applicable securities laws. Accordingly, investors and others should monitor the website in addition to following the

Management's Discussion and Analysis of Financial Condition and Results of Operations For the year ended March 31, 2025 (In thousands of US Dollars, except share amounts)



Company's press releases, securities filings, and public conference calls and webcasts. This list may be updated from time to time.

SUBSEQUENT EVENTS

Subsequent to the year ended March 31, 2025, the Company issued 35,039,119 October 2024 ATM Shares pursuant to the October 2024 ATM Equity Program for gross proceeds of \$64.5 million. The October 2024 ATM shares were sold at prevailing market prices, for an average price per October 2024 ATM Share of \$1.84 (C\$2.54). Pursuant to the October 2024 Equity Distribution Agreement, a cash commission of \$1.7 million on the aggregate gross proceeds raised was paid to the agent in connection with its services under the October 2024 Equity Distribution Agreement.

Subsequent to the year ended March 31, 2025, the Company entered into an amended and restated equity distribution agreement (the "Amended Equity Distribution Agreement") among Keefe, Bruyette & Woods, Inc., Stifel Nicolaus Canada Inc., Canaccord Genuity, Roth Canada, Inc., B. Riley Securities, Inc., and Northland Securities, Inc. (collectively, the "Agents"). The Amended Equity Distribution Agreement restates and supersedes the previous equity distribution agreement (the "October 2024 Agreement"), among the Company and the Agents, pursuant to which the Company sold common shares of the Company (the "Common Shares") for aggregate proceeds of US\$180.8 million. Pursuant to the Amended Equity Distribution Agreement, the Company may sell up to US\$119.2 million of Common Shares (the "ATM Program").

On April 17, 2025, the Company granted 2,797,000 RSU to certain employees, officers, directors and eligible consultants of the Company with a fair value of C\$2.05 per share and vesting on April 17, 2026.

On April 21, 2025, the Company received a covenant amendment from its lender in relation to the Atlantic Term Loans maintained by HIVE Atlantic Datacentres Ltd. As part of this modification, the lender formally withdrew the following financial covenants:

- A minimum working capital ratio of 1.20:1
- A maximum long-term debt to tangible net worth ratio of 2.00:1

The following covenant remains in effect and must be maintained at all times:

A minimum debt service coverage ratio to EBITDA of 1.50:1

As at March 31, 2025, HIVE Atlantic Datacentres Ltd. was in compliance with the required debt service coverage ratio covenant.

Subsequent to the year ended March 31, 2025, the Company issued 600,000 common shares for total proceeds of \$735 pursuant to the exercise of 500,000 options at a price of \$1.25 per stock option and 100,000 options at a price of \$1.10 per stock option.